

#### **Gulf Coast Workforce Board**

3555 Timmons Lane, Suite 120, Houston, Texas 77027 PO Box 22777 Houston, Texas 77227-2777

MAIN: 713.627.3200 FAX: 713.993.4578

www.wrksolutions.com

To: Gulf Coast Workforce Board members

From: Mike Temple

Brenda Williams Deborah Duke

Date: December 1, 2021

Subject: Meeting Materials for Tuesday, December 7, 2021

Please join us on **Tuesday**, **December 7**, **2021 at 10:00 a.m.** for the next regularly scheduled meeting of the Gulf Coast Workforce Board.

As a reminder, the provisions allowing us to conduct all-virtual meetings have expired, and our meeting in October will be a combination of in-person and video conference, in accordance with the requirements for Texas Open Meetings.

Chair Guthrie will be present in-person at our meeting space on the second floor, 3555 Timmons Lane, Houston, Texas 77027, and we will have the ability for a limited number of the public and members to be in the room. We will be video conferencing the meeting using Zoom, as we have been, for both members and the public to attend.

If you would like to attend in person, please let Deborah Duke know as soon a possible. We will only be able to accommodate a small number of members in order to keep proper health protections in place.

As we have in our recent meetings, we will have to observe several different protocols:

- The Chair will set out the procedures for the meeting as we begin, including how public comment will work.
- The Chair will also describe how he will take questions from members and how any votes will be conducted.
- We will ask that you mute yourself if you are not speaking.



**Gulf Coast Workforce Board** 

3555 Timmons Lane, Suite 120, Houston, Texas 77027 PO Box 22777 Houston, Texas 77227-2777

MAIN: 713.627.3200 FAX: 713.993.4578

www.wrksolutions.com

 Members joining through video conference must be visible and audible when speaking or casting votes.

We have a fairly full agenda for December. After reports from the Chair, Audit/Monitoring and Communications committees, we have four action items for your consideration.

- 1. The Budget Committee will recommend a 2022 budget for the Board. This proposed budget is at an all-time high.
- The Employer Service Committee will bring a recommendation to amend the contract with ACS for Workforce Solutions Employer Service. The proposed amendment adds funds to ensure the best coverage for the entire region.
- 3. The Employer Service Committee will also bring forward a process to recommend any adjustments to the required weekly job searches for unemployment compensation recipients, as well as a recommendation for the 2022 weekly job search level.
- 4. The Nominations Committee will have its report on 2022 Board officers, and Committee Chair Guy Jackson will conduct the election for officers.

Following the action items, we will have the usual reports on communications, performance and production, and expenditures. And we'll have updates on the economy with our reports on employment and jobs.

Please let us know if you have any questions. We look forward to seeing you on December 7!





# GULF COAST WORKFORCE BOARD

TENTATIVE AGENDA
TUESDAY, DECEMBER 7, 2021 AT 10:00 A.M.
VIDEOCONFERENCE AND IN-PERSON
2<sup>ND</sup> FLOOR, 3555 TIMMONS LANE,
HOUSTON, TX 77027

Due to health and safety concerns related to COVID-19, this meeting will offer the option to participate by videoconference or in-person. The meeting will be open to the public but restrictions regarding masks, allowable room capacity, and seating arrangements may be in place.

The public meeting location will be 2<sup>nd</sup> Floor Conference Room B, 3555 Timmons Lane, Houston, TX. The presiding officer Chair Mark Guthrie of the Gulf Coast Workforce Board and some members will be physically present. Other members will be participating by videoconference in accordance with the provisions of Section 551.127 of the Texas Government Code applicable to a governmental body that extends into three or more counties.

To register to attend this meeting virtually via Zoom, please visit <a href="https://zoom.us/webinar/register/WN">https://zoom.us/webinar/register/WN</a> sslhTenFTTe ExLxeHXI-A

- 1. Call Roll
- 2. Review Protocols for Videoconference and In-Person Meeting
- 3. Adopt Agenda
- 4. Hear Public Comment
- 5. Review October 2021 meeting minutes





#### 6. Declare Conflicts of Interest

### 7. Consider Reports

- a. Chair's Remarks.
- b. <u>Audit/Monitoring</u>. Briefing on the committee's September meeting.
- c. <u>Communications</u>. Briefing on the committee's September meeting.

#### 8. Take Action

- a. <u>Budget</u>. Consider proposed 2022 Board budget in amount not to exceed \$494,207,374.
- b. <u>Employer Service.</u> Consider amending contract with ACS by adding up to \$1.382 million for Employer Service operations.
- c. <u>Employer Service</u>. Consider adopting process for determining required weekly work searches for unemployment compensation recipients.
- d. Nominations. Elect Board officers for 2022.

#### 9. Receive Information

- a. <u>Communications.</u> A look at our communications and outreach activities.
- b. <u>Performance and Production</u>. Report on the system's performance and production.
- c. Expenditures. Report on the Board's budget and expenditures.
- **10. Look at the Economy.** Report on current employment data and economic trends
- 11. Take Up Other Business.
- 12. Adjourn





If you wish to make public comment you may do so by providing your comments in writing or requesting to appear in person by no later than 5:00 pm on Monday, December 6, 2021 to Deborah Duke at deborah.duke@wrksolutions.net.

Meeting materials are available on our website at www.wrksolutions.com/about-us/meetings.

Workforce Solutions is an equal opportunity employer/program.

Auxiliary aids and services are available upon request to individuals with disabilities.

Please contact us at 713.627.3200 at least 48 hours in advance to request accommodations.

Deaf, hard-of-hearing or speech-impaired customers contact: Relay Texas 1-800-735-2989 (TTY) or 1-800-735-2988 (Voice) or 711.

#### Equal opportunity is the law.

Gulf Coast Workforce Board-Workforce Solutions 3555 Timmons Lane, Suite 120, Houston, Texas 77027 P.O. Box 22777 Houston, Texas 77227-2777 713.627.3200 1.888.469.5627 toll-free www.wrksolutions.com

#### MINUTES OF MEETING OF THE GULF COAST WORKFORCE BOARD **TUESDAY, OCTOBER 5, 2021**

#### **MEMBERS PRESENT**

Gerald Andrews Alex Hunt Adrian Ozuna Peter Beard Doug Karr Paul Puente Mustafa Beydoun **Guy Robert Jackson** Jamario Reed Carl Bowles Jeff LaBroski Monica Riley Carolyn Bilski Shareen Larmond Keri Schmidt **Ernest Lewis** Valerie Segovia Mary Helen Cavazos Anthony Gay Michael Love Richard Shaw Melissa Gonzalez Jonathan Lowe Isaac Shi Cheryl Guido Rajen Mahagaokar

Lizandra Vazquez Mark Guthrie Kendrick McCleskey Michael Webster

**Bobbie Allen Henderson Edward Melton** 

#### H-GAC STAFF MEMBERS PRESENT

Ron Borski Deborah Duke Parker Harvey Michelle Castrow Philip Garcia Mike Temple AJ Dean

Mark Guthrie, Chair, called the meeting to order by video conference/webinar/in person at approximately 10:00 a.m., on Tuesday, October 5, 2021. As required by the Texas Open Meetings Act rules for hybrid meetings, Chair Guthrie noted that he was physically present at 3555 Timmons Lane in Houston, Texas and that the meeting room was open and accessible to the general public. Chair Guthrie also reminded Members attending via Zoom that they must be visible and audible to participate in the meeting. Deborah Duke called roll to determine a list of members present on the call. Chair Guthrie determined a guorum was present.

#### **ADOPTION OF AGENDA**

Chair Guthrie presented the agenda. A motion was made and seconded to adopt the agenda as presented. The motion carried and the agenda was adopted.

#### **PUBLIC COMMENT**

No one signed up for public comment.

#### **MINUTES FROM AUGUST 10, 2021 MEETING**

Chair Guthrie asked for any additions or corrections to the minutes of the August 10, 2021 Board meeting and if none, for approval of the minutes as presented. A motion was made and seconded to approve the minutes as presented. The motion carried.

#### **DECLARE CONFLICTS OF INTEREST**

Chair Guthrie asked for declarations of any conflicts of interest with items on the agenda. No conflicts of interest were declared. Chair Guthrie reminded the members that they were welcome to declare conflicts with items as they are considered.

#### **CONSIDER REPORTS**

#### a. Chair's Report.

Chair Guthrie recognized new Board Members Carolyn Bilski, Alex Hunt and Jamario Reed. Each member provided a brief introduction and the new members were warmly welcomed by the Board.

Chair Guthrie informed the Board that later in October he will attend the National Association of Workforce Boards Board of Directors meeting, which will be held virtually. He will provide an update at the December Board Meeting.

Chair Guthrie reported that he attended the Texas Association of Workforce Boards' Executive Committee meeting in September along with Guy Jackson. The discussion during that meeting related to strategic planning for the organization. The next Texas Association of Workforce Boards' Executive Committee and Directors meeting will be held in conjunction with the TWC Annual Conference in November. Chair Guthrie also reported that he, along with Board Member Cheryl Guido will deliver a presentation about the Paving the Pathway to Success program for youth with disabilities at the TWC Annual Conference pre-conference.

Chair Guthrie and Mike Temple attended a meeting with the Fort Bend Economic Development Corporation, the first in a series of meetings with economic development corporations in the Gulf Coast region, to discuss how we can better support those organizations and their membership.

Chair Guthrie also said that in September, he was honored to present opening remarks at the Greater Houston Partnership UpSkill Houston event titled "Pathways to Better Opportunity" discussing how Houston employers can support workforce recovery from the pandemic. At this meeting UpSkill Works rolled out the Houston Back On Track Job Recovery initiative which is an employer-led job recovery initiative supported by community partners. Workforce Solutions participates in this initiative and Mr. Temple serves on its advisory committee.

Chair Guthrie concluded his report and no action was taken.

b. Paving the Pathway Employer Recognition.

Board Member Cheryl Guido provided the following report.

#### Background

The Paving the Pathway to Success program helps students with disabilities who are transitioning from high school or post-secondary education into work. Pathway to Success activities bridge the gap between school and work through professional workshops, mentoring, and work experience – helping students with disabilities obtain skills necessary to compete in today's workforce.

Pathway to Success provides the intensive long-term support needed for students to gain confidence, broaden their view of the business world, and understand their disabilities in terms of what meets the needs of employers.

#### **Current Situation**

The Paving the Pathway program served 40 young people this year in a sevenmonth project that included three phases:

- In March through May 2021, participants learned employability, critical thinking, and interpersonal skills through a series of workshops.
- At the end of May, teams of participants began working with a business partner for six weeks on projects to develop products, services, marketing, or other ways to enhance the partner's business.
  - Along with the business mentorship, the young people attend a twoday symposium with their parents to highlight their work readiness skills training and the teams compete against one another in the presentation of their business projects.
- Following the business projects, participants worked in summer jobs from five to eight weeks, often with the business partners from the second phase.

Keeping in mind that we exist to keep our region the best place to do business, work, and live – and our mission is to elevate the economic and human potential in our region by fulfilling the diverse needs of the business and individuals we serve – we want to offer our sincere thanks to this year's business partners at the heart of the Pathway to Success program for their outstanding commitment to the young people of our region and the next generation of skilled workers:

Houston Museum of Natural Science Houston Methodist Hospital Houston Television United Health Care Texas Air Systems Space Center Houston

Awards were presented to these employers recognizing their participation in the program.

Chair Guthrie thanked these employers for participating in this important program.

#### c. Audit/Monitoring Committee.

Audit/Monitoring Committee Chair Guy Robert Jackson provided the following report.

The Audit and Monitoring Committee met on September 23, 2021 at 10:00 a.m. Members Willie Alexander, Helen Cavazos, Alan Heskamp, Edward Melton, Adrian Ozuna, Isaac Shi, and Gil Staley were in attendance.

The Committee reviewed a proposal to restructure the regular meeting agenda and to add additional information and ratings on system and contractor operations, performance, and financial status. Contractors' reviews will include four major elements:

- Responsiveness/Customer satisfaction
- Technical compliance
- Performance against Board measures and production requirements
- Financial systems and financial issues

The revised agenda would identify any critical issues at the Board or contractor level and staff would report on any outside audit or monitoring reviews, findings, and resolutions.

In addition, a change to the rating scale used for contractors would incorporate the four major elements reported to the Committee. The Committee agreed to consider

the proposal and review a new report card format draft of the monitoring reports at the next meeting.

#### The Committee reviewed:

- Systemwide performance/production and expenditure data. The most current information for both these items is in the October 2021 Board package.
- Systemwide customer satisfaction data from October 2020 through July 2021. Just under 70% of both individuals and employers told us they received satisfactory or better services from the system.
- Responsiveness to customers (telephone/email) data for August 2021 and the year-to-date. Overall, the initial response to telephone calls was down for August, due to system problems at the offices BakerRipley manages for us.
- The results of technical compliance visits for Employment and Training Centers, Grant Associates, and SERJobs, and the performance for 2021 Summer Earn and Learn. There were no major issues for the three contractors, and the Summer Earn and Learn summer jobs program for youth with disabilities served 317 this year. This is down from our prepandemic levels of more than 500 youth in a summer.
- Financial monitoring results for Collaborative for Children, Community Family Centers, San Jacinto College, and Equus.
  - There were no major issues for Community Family Centers, San Jacinto College, and Equus.
  - Following the regular annual financial review of Collaborative for Children, staff returned in July 2021 for a more extensive review. This second review disclosed significant inappropriate and questioned costs for purchases Collaborative for Children made using our dollars. Collaborative for Children has responded to the July 2021 report, and we are resolving issues identified in the report at this time. We will place additional controls on Collaborative for Children's contract for 2022 and conduct more frequent financial reviews during the 2022 contract year.

Mike Temple discussed a cyberattack sustained by the BakerRipley organization in August 2021 and the resulting operational disruption, which has now been resolved. Mr. Temple noted the steps that BakerRipley, H-GAC, and the Texas Workforce Commission took in response to the attack and the noted that after extensive forensic reviews, no data – customer or financial – had been breached or

misappropriated. Mr. Temple also noted that going forward, there will be additional controls for BakerRipley and all other contractors to ensure higher levels of information security for each organization and the Workforce Solutions network.

TWC Annual Monitoring Resolution. Staff are working to resolve two outstanding monitoring findings from the Commission's last review in fall 2020. Both involved H-GAC policies and procedures: one for travel policies and the second for the procurement of outside legal services. Staff expect to have these completed and resolved by mid-October.

TWC Adult Education Monitoring Review. Staff received the final report for the 2019 TWC review of Adult Education, resolving the following findings identified during the review:

- Strengthen eligibility documentation process. Staff provided the missing self-attestation or school withdrawal forms for three 17- and 18-year-old participants and a check for \$707.25 for disallowed costs due to a missing form. The training provided to adult education providers resolved the finding.
- Ensure expenditures charged to grant funds are properly supported. Staff
  provided documentation to show costs questioned were not charged to the
  Gulf Coast Workforce Board and provided training to the providers on
  internal control topics, allowable expenses, and supporting documentation.
- Ensure small and micro-purchases are properly procured. TWC requested support documentation for micro-purchases of printers, pest control services, waste services, and landscaping services. There were no questioned costs. TWC accepted a current micro-purchase sample and updated Procurement Standards and Guidelines and resolved the finding.
- Ensure assessment documentation is completed and maintained. A
  screening tool form was missing from six student records and five did not
  contain a required form documenting the student plan. Staff provided
  additional samples showing the records are obtained and maintained
  properly and provided training to providers.
- Ensure internal controls are in place. Several adult education providers had incomplete or missing answers to the Internal Control Questionnaire. Staff provided Standard Operating Procedures and updated Internal Control Questionnaires to resolve the finding.

The Committee set its next meeting date for November 16 at 10:00 am.

Chair Jackson concluded his report and no action was taken.

#### d. Communications Committee.

Communications Committee Chair Doug Karr provided the following report.

The Committee met on Thursday, September 16, 2021 at 10:00 am by virtual meeting with committee chair Doug Karr presiding. Board Chair Mark Guthrie and members, Willie Alexander, Gerald Andrews, Bobbie Henderson, Jonathan Lowe, Edward Melton, and Keri Schmidt were in attendance.

The Committee members received an update on the progress of 2021 communications initiatives, including our comprehensive Brand Audit and Website RFP. The Board's communications contractors Outreach Strategists and Savage Brands provided information on directional recommendations for communications, our brand, and media outreach.

Some of the items completed include:

#### Website RFP Deliverables

- Executive Summary and RFP Report
- Functional and Technical Requirements RFP/RFQ Document for Procurement

#### **Brand Audit Deliverables**

- Service stories for employers and individuals
- Brand messaging
- Employers messaging
- Individuals messaging
- Thought starters on re-energizing Workforce Solutions in service of advancing its purpose
- Agency, employers and individuals brand expression

Outreach Strategists also provided an update on the television program Your Career, Your Choice. A very successful casting call for in-house talent was held and will allow staff members from all parts of the system to participate in the project via on-air and off-air roles. Board members will also be called upon to participate as subject matter experts. The TV show is scheduled to begin production in November 2021 with initial episodes to run in early 2022.

Finally, the Committee assessed progress made in 2021 in preparing the tasks for 2022.

- 1. Ensure audiences know Workforce Solutions as the human capital experts for the region
  - a. Implement brand audit recommendations
  - b. Use Mobilosoft to respond to online reviews timely

- c. Produce educational programming for Workforce TV; market programming broadly, including channels for non-English speakers
- d. Communicate the Workforce Solutions story internally; provide opportunities for staff and employers to share feedback
- e. Promote Workforce Solutions purpose and offerings via social media channels, website, meetings, events, etc.
- f. Improve and expand social media presence
- 2. Improve the Board and Workforce Solutions' online presence and virtual service capacity
  - a. Release RFI and RFP for comprehensive website redesign to include integration with telephone, email, text, social media, chat, and ability of customers to transact business through the website
  - b. Update current web home page prior to redesign to include basic chat feature
  - c. Further developing online learning options and back-office support and marketing strategies to employers and people
- 3. Involve Board members in messaging and events
  - a. Report regularly to the Board's Communications Committee about activities and progress toward key tasks
  - Develop, plan and execute events with community leaders and influencers and Board members to promote the Board and Workforce Solutions
- 4. Develop and expand capacity for reporting and delivering labor market/economic data, information, and analysis, including developing, planning, and executing events for career, industry or occupation focus months
- 5. Assist Board staff in maintaining brand standards and developing additional graphics and collateral, issuing press releases, flyers and other outreach media when necessary

Chair Karr concluded his report and no action was taken.

#### e. Nominations Committee.

Nominations Committee Chair Guy Robert Jackson provided the following report.

#### Background

Each year the Board chooses members to be its officers: the Chair, and three Vice Chairs. Beginning in October, the Nominations Committee chair Guy Jackson issues a call for nominations for each of the four officer positions.

The Nominations Committee considers all nominations and reports out at the Board's regularly scheduled December meeting. Committee Chair Jackson conducts the election at that time.

#### **Next Steps**

The call for nominations for the Gulf Coast Workforce Board's 2022 officers is open.

Please notify Nominations Committee chair Guy Jackson if you wish to nominate members for the four officer positions.

Chair Jackson concluded his report and no action was taken.

#### **RECEIVE INFORMATION**

#### a. Communications

Board staff Michelle Castrow presented the following report on activity regarding recent outreach and communication:

Our media interactions slowed over the summer as attention was focused on backto-school activities and the Coronavirus Delta variant.

Workforce Solutions social media has more than 17,000 followers. The pace of growth is slower, but we continue to increase our following.

Followers	March 2020	July 2021	Growth
Facebook	3,531	9,125	158%
Instagram	663	2,490	276%
Twitter	1,460	1,657	13%
LinkedIn	1,473	4,179	184%

The Delta variant also affected our production timeline for Your Career, Your Choice powered by Workforce Solutions. We have contingency production plans if Covid protocols prevent us from accessing the KHOU studios in time for a January 2022 premier.

We had almost 40 earned media appearances since the last Workforce Board meeting. Below are some highlights.

Date	Outlet	Story	Link
07/30/2021	Fox 26	Jobs in Sports (Summer Olympics)	https://bit.ly/3uh2aiw
07/31/2021	North Forest News	Apprenticeships	https://bit.ly/3kLOrNG
08/04/2021	Univision	Roadtrip Nation	https://bit.ly/3zQgTIE
08/04/2021	ABC 13	Roadtrip Nation	https://abc13.co/3ufvKVL
08/06/2021	Fox 26	School District Jobs	https://youtu.be/qE7EScB6zps
08/09/2021	iHeart Radio	Monthly Jobs Report	https://ihr.fm/3ugaOhf
08/13/2021	ABC 13	School District Jobs	https://abc13.co/39FMnjF
08/13/2021	Fox 26	Tips for Older Workers	https://youtu.be/77Q8Mj-pMpo
08/20/2021	Fox 26	Jobs in Non-Profit	https://youtu.be/lqmr1sodLEl
08/20/2021	Houston Chronicle	Monthly Jobs Report	https://bit.ly/3uiTY1p
08/22/2021	The Katy News	Monthly Jobs Report	https://bit.ly/3kLraLF
08/24/2021	CW 39	Employment Situation	
08/27/2021	Fox 26	Remote Customer Service Jobs	https://youtu.be/Eub7ssycw8w
09/03/2021	Fox 26	Labor Day History	https://youtu.be/FU-F9H9Rh7Y
09/03/2021	ABC 13	Labor Day, Secretary Walsh, Skilled Trade Jobs	https://abc13.co/39ES41z
09/10/2021	Fox 26	HCC Registration Fair	https://bit.ly/3upmCOo
09/16/2021	CW 39	Job Market / Resources	https://bit.ly/3ufNTT8
09/17/2021	Fox 26	Hispanic Heritage	https://youtu.be/jCl6HszTP3Q
09/17/2021	Houston Chronicle	Monthly Jobs Report	https://bit.ly/2XTKLAa
09/18/2021	KTSU Radio	Monthly Jobs Report	
09/24/2021	Fox 26	Adult Education Awareness Week	https://youtu.be/VQI1gy_TgqA

As a reminder, you can find the weekly webcast with ABC 13 live on Thursdays at 11:30 am online or via the ABC 13 Houston connected TV app.

Date	Topic	Link
07/22/2021	Earn and Learn	https://abc13.co/3BNbU7H
07/29/2021	Spikes in Covid and New Claims	https://abc13.co/3ocoYip
08/05/2021	ABC 13 Plus in Lake Conroe	https://abc13.co/3zMS7D9
08/12/2021	School District Jobs – Region 4 Alternative Teacher Certification	https://abc13.co/3APYMxv
08/26/2021	Remote Customer Service Jobs	https://abc13.co/3zOMSmh
09/02/2021	Labor Day History	https://abc13.co/3AMWklj
09/16/2021	Hispanic Heritage	https://abc13.co/3uoCT63
09/23/2021	Downtown Houston Jobs	https://abc13.co/3oeshFY

Ms. Castrow completed her report and no action was taken.

#### b. Performance and Production.

Board staff Philip Garcia presented Performance and Production measures October 2020 through August 2021.

Mr. Garcia stated that the pandemic has affected our ability to meet performance measures. We are currently meeting or exceeding 17 of the 27 measures. The remaining 10 measures require additional focus.

Mr. Garcia completed his report and no action was taken.

#### c. Expenditures

Board staff A.J. Dean reviewed the Financial Status Report representing expenses for the 8 months ending in August 2021. He reported that we are doing well overall. Our year to date revenue is just over \$203 million.

Mr. Dean completed his report and no action was taken.

#### **LOOK AT THE ECONOMY**

Board staff Ron Borski provided the Board with a report on the local economy. He reported that the local unemployment rate rose to 6.1% for August. This compares to 5.3% both state-wide and nationally. He also reviewed the status of job recovery compared to the beginning of the pandemic. Currently we have recovered

approximately 61% of jobs lost in March and April 2019. Approximately 80% of jobs have been recovered nation-wide during the same period.

Mr. Borski completed his report and no action was taken.

Next, Board staff Parker Harvey provided the Board with a report on the Service Industry Recovery Childcare Assistance Initiative. TWC developed this initiative to provide childcare assistance to parents employed in the Service Industry adversely impacted by the pandemic. The objective is to help low-wage workers in TWC-specified industries who generally operate in close quarters with their customers and whose jobs cannot be accomplished remotely.

Eligibility requirements for SIR childcare assistance include proof of employment in one of the following industries:

- Arts, Entertainment and Recreation
- Accommodation and Food Services
- Retail Trade

Total employment in SIR-approved industries includes approximately 1 out of every 5 jobs in the region.

Mr. Harvey completed his report and no action was taken.

#### **OTHER BUSINESS**

Mike Temple announced to the Board his intention to retire from Houston-Galveston Area Council in March 2022 after 41 years of service. Mr. Temple expressed that it has been a privilege to work with the Workforce Board. Chair Guthrie and other Board Members expressed their congratulations to Mr. Temple.

There was no additional other business to be brought before the Board.

#### **ADJOURN**

Chair Guthrie adjourned the meeting at approximately 11:35 p.m.

## **GULF COAST WORKFORCE BOARD**

Board Member	02/02/21	04/06/21	06/01/21	08/03/21	10/05/21	12/07/21
Alexander, Willie	<b>√</b>	<b>√</b>				
Allen, Karlos	<b>√</b>		<b>√</b>	<b>√</b>		
Andrews, Gerald	<b>√</b>	<b>√</b>	<b>√</b>	<b>√</b>	<b>√</b>	
Beard, Peter	<b>√</b>	<b>√</b>	<b>√</b>	<b>√</b>	<b>√</b>	
Beydoun, Mustapha			<b>√</b>	<b>√</b>	<b>√</b>	
Bouse, Sara	<b>√</b>	<b>√</b>	<b>√</b>	<b>√</b>		
Bowles, Carl	<b>√</b>	<b>√</b>	<b>√</b>		<b>√</b>	
Bilski, Carolyn					<b>√</b>	
Cavazos, Mary Helen	<b>√</b>	<b>√</b>	<b>√</b>		<b>√</b>	
Edwards, Todd						
Gay, Anthony				<b>√</b>	<b>√</b>	
Gonzalez, Melissa				<b>√</b>	<b>√</b>	
Guido, Cheryl	<b>√</b>	<b>√</b>	<b>√</b>	<b>√</b>	<b>√</b>	
Guthrie, Mark	<b>√</b>	<b>√</b>	<b>√</b>	<b>√</b>	<b>√</b>	
Henderson, Bobbie Allen	<b>√</b>	<b>√</b>	<b>√</b>	<b>√</b>	<b>√</b>	
Heskamp, Alan	<b>√</b>	<b>√</b>	<b>√</b>	<b>√</b>		
Hunt, Alex					<b>√</b>	
Jackson, Guy Robert	<b>√</b>	<b>√</b>	<b>√</b>	<b>√</b>	<b>√</b>	
Karr, Doug	<b>√</b>	<b>√</b>	<b>√</b>	<b>√</b>		
LaBroski, Jeff	<b>√</b>	<b>√</b>	<b>√</b>	<b>√</b>	<b>√</b>	
Larmond, Shareen				<b>√</b>	<b>√</b>	
Lewis, Ernest				<b>√</b>	<b>√</b>	
Love, Michael			<b>√</b>	<b>√</b>	<b>√</b>	
Lowe, Jonathan			<b>√</b>	<b>√</b>	<b>√</b>	
Mahagaokar, Rajen	<b>√</b>	✓	✓	<b>√</b>	<b>√</b>	
McCleskey, Kendrick				<b>√</b>		
Melton, Edward	<b>√</b>	<b>√</b>	<b>√</b>	<b>√</b>	<b>√</b>	
Nellons-Paige, Stephanie	<b>√</b>					
Ozuna, Adrian	<b>√</b>	<b>√</b>	<b>√</b>	<b>√</b>	<b>√</b>	
Perez, Mary Grace						
Puente, Paul	<b>√</b>	<b>√</b>	<b>√</b>	<b>√</b>	<b>√</b>	
Reed, Jamario					✓	
Riley, Monica	<b>√</b>	✓	✓	✓	✓	
Scheiner, Danielle	<b>√</b>		✓	✓		
Schmidt, Keri				✓	✓	
Segovia, Valerie	<b>√</b>	✓	✓	✓	✓	
Shaw, Richard	✓	✓	✓	✓	✓	
Shi, Isaac	✓	✓			✓	
Staley, Gil	<b>√</b>	✓	✓			
Stewart, Michael	✓		✓			
Taylor, Katherine						
Vazquez, Lizandra	<b>√</b>	✓	✓	✓	✓	
Watson, Carolyn	✓	✓	✓			
Webster, Michael	<b>√</b>	✓	✓	✓	✓	

#### **GULF COAST WORKFORCE BOARD**

#### **ALEXANDER, WILLIE**

W J Alexander Associates P.C. 1770 St. James Place, Suite 407

Houston, TX 77056 (713) 802-0900, ext. 12 Fax: (713) 802-1188 Category: Business

<u>County:</u> City of Houston walex@wjalexander.com

Term: January 1, 2021 thru December 31, 2022

#### ALLEN, KARLOS

PFM Financial Advisors LLC 1200 Smith Street, Suite 1600 Houston, TX 77002 (713) 353-4600 Category: Business

County: City of Houston

allenka@pfm.com

Term: January 1, 2020 thru December 31, 2022

#### **ANDREWS, GERALD**

Gallagher Victory Insurance 122 West Way, Suite 404 Lake Jackson, TX 77566 (979) 297-8604

Fax: (979) 297-7080 <u>Category</u>: Business <u>County</u>: Brazoria

geraldandrews36@yahoo.com

Term: January 1, 2021 thru December 31, 2022

#### BEARD, PETER

Greater Houston Partnership 701 Avenida de las Americas, Suite 900

Houston, TX 77010 (713) 844-3602 – office Fax: (713) 844-0200 Category: Business

County: City of Houston

pbeard@houston.org

Term: January 1, 2021 thru December 31, 2022

#### **BEYDOUN, MUSTAPHA**

Houston Advanced Research Center 8801 Gosling Road The Woodlands, TX 77381 (713) 8443601

<u>Category</u>: Business <u>County</u>: Harris

mbeydoun@harcresearch.org

Term: January 1, 2021 thru December 31, 2022

#### **BILSKI, CAROLYN CERNY**

Sealy Chamber of Commerce 721 7<sup>th</sup> Street Sealy, TX 77474 (979) 256-7028 <u>Category</u>: Business

**County:** Austin County

carolyncernybilski@gmail.com

Term: January 1, 2021 thru December 31, 2022

#### **BOUSE, SARA**

Alvin Community College 3110 Mustang Road Alvin, TX 77511 (281) 732-8389 – cell Category: Education County: Brazoria

sbouse@alvincollege.edu

Term: January 1, 2021 thru December 31, 2022

#### **BOWLES, CARL**

Bowles, Womack & Company, P.C. 24 Greenway Plaza, Suite 970 Houston, TX 77046

(713) 621-0050

Fax: (713) 621-0046 <u>Category</u>: Business County: Waller

carl@bowleswomack.com

Term: January 1, 2021 thru December 31, 2022

Updated: 12/1/2021 Page 1 of 6

#### **CAVAZOS, MARY HELEN**

M.H. Cavazos & Associates 1124 W. Clay Street Houston, TX 77019 (713) 807-1115

<u>Category</u>: Business <u>County</u>: Harris <u>mhcavazos@aol.com</u>

Term: January 1, 2021 thru December 31, 2022

#### **GAY, ANTHONY**

Quick Tube Systems, Inc. 24501 Hufsmith Kohrville Rd, Suite 300 Tomball, TX 77375 (713) 478-8504 Category: Business

County: Harris

anthonymg@gmail.com

Term: January 1, 2021 thru December 31, 2022

#### **GONZALEZ, MELISSA**

Lone Star College 20000 Kingwood Drive Kingwood, TX 77339 (281) 312-1644

<u>Category</u>: Education County: Harris

melissa.gonzalez@lonestar.edu

Term: January 1, 2021 thru December 31, 2022

#### **GUIDO, CHERYL**

Texas Workforce Solutions- Vocational Rehabilitation Services 4424 North Freeway, Suite A Houston, TX 77022 (713) 692-7755 ext. 2129 Fax: (713) 697-0485

<u>Category</u>: State Agency

cheryl.guido@twc.state.tx.us

Term: January 1, 2021 thru December 31, 2022

#### **GUTHRIE, MARK**

Winstead PC 600 Travis Street, Suite 5200 Houston, TX 77002 (713) 650-2730

Fax: (713) 650-2400 Category: Business

<u>County</u>: City of Houston <u>mguthrie@winstead.com</u>

Term: January 1, 2021 thru December 31, 2022

#### **HENDERSON, BOBBIE ALLEN**

Texas Southern University 4203 Charleston Street Houston, TX 77021-1415 (713) 313-7588/(713) 748-6508(h)

Fax: (713) 741-6196

<u>Category</u>: Education

<u>County</u>: City of Houston

bobbie.henderson@att.net

Term: January 1, 2021 thru December 31, 2022

#### **HESKAMP, ALAN**

Heskamp & Associates LLC 311 Hoskins Broadway El Campo, TX 77437 (979) 758-4521

<u>Category</u>: Business <u>County</u>: Wharton

aheskamp@sbcglobal.net

Term: January 1, 2021 thru December 31, 2022

#### **HUNT, ALEX**

Lamar CISD 3911 Avenue I Rosenberg, TX 77471 (832) 454-6504

Category: Education

**County:** Fort Bend County

alex.hunt@lcisd.org

Term: January 1, 2021 thru December 31, 2022

#### **JACKSON, GUY ROBERT**

Chambers County Abstract Co. Inc.

P.O. Box 640

Anahuac, TX 77514 (409) 267-6262, ext. 35 Fax: (409) 267-6355

<u>Category</u>: Business <u>County</u>: Chambers

gri@ccac.net

Term: January 1, 2021 thru December 31, 2022

#### KARR, DOUG

Pro Staff/Atterro 27 Canoe Birch Place

The Woodlands, TX 77382

832-967-7684

<u>Category</u>: Business <u>County</u>: Montgomery raiderkarr@aol.com

Term: January 1, 2021 thru December 31, 2022

#### LaBROSKI, JEFFREY

Plumbers Local Union No. 68 502 Link Road

P.O. Box 8746

Houston, TX 77249

(713) 869-3592

Fax: (713) 869-3671 <u>Category</u>: Labor

County: City of Houston

ski@plu68.com

Term: January 1, 2021 thru December 31, 2022

#### LARMOND, SHAREEN

West Gulf Maritime Association 1717 Turning Basin Drive, Suite 200

Houston, TX 77029

<u>Category</u>: Business

<u>County</u>: Harris

<u>shareen@wgma.org</u>

Term: January 1, 2021 thru December 31, 2022

#### **LEWIS, ERNEST**

Adult Education Center 2246 N Washington Ave Pearland, TX 77581 (281) 485-1000

<u>Category</u>: Literacy <u>County</u>: Brazoria

<u>ernest.lewis@adulteducationcentertexas.org</u> Term: January 1, 2021 thru December 31, 2022

#### LOVE, MICHAEL

Houston Independent School District 4400 West 18<sup>th</sup> Street

Houston, TX 77092

(713) 556-6715

<u>Category</u>: Education <u>County</u>: Harris

mlove@houstonisd.org

Term: January 1, 2021 thru December 31, 2022

#### **LOWE, JONATHAN**

International Alliance of Theatrical

Stage Employees 3030 North Freeway Houston, TX 77009 (713) 697-3999

Category: Labor

County: City of Houston

ilowe@iatse51.org

Term: January 1, 2021 thru December 31, 2022

#### MAHAGAOKAR, RAJEN

Climate Investor (281) 300-3926

<u>Category</u>: Business County: Harris

rajenmahagaikar@gmail.com

Term: January 1, 2021 thru December 31, 2022

#### McCLESKEY, KENDRICK

PricewaterhouseCoopers-1903 Crockett St. Houston, TX 77007 (281) 788-6046

Category: Business

County: City of Houston klmccleskey@gmail.com

Term: January 1, 2021 thru December 31, 2022

#### **MELTON, EDWARD**

Texas Library Association 5749 South Loop East Houston, TX 77033 (713) 274-6600

Category: Literacy

**County:** Harris County edward.melton@hcpl.net

Term: January 1, 2021 thru December 31, 2022

#### **NELLONS-PAIGE, STEPHANIE**

Nellons Paige Group, Inc. 14022 Hampton Cove Drive Houston, TX 77077 (443) 610-3487

**Category**: Business County: Houston

nellonspaige@gmail.com

Term: January 1, 2021 thru December 31, 2022

#### **OZUNA, ADRIAN**

**Prosperity Bank** 80 Sugar Creek Center Blvd Sugar Land, TX 77478 (832) 259-7692

**Category**: Business County: Harris

adrian.ozuna@prosperitybankusa.com Term: January 1, 2021 thru December 31, 2022

#### PEREZ, MARY GRACE

HHSC - Access Eligibility Services 5425 Polk Street, Suite 230 Houston, TX 77023 (713) 767-2205

Category: Public Assistance County: Public Assistance

paul@hqcbctc.org

Term: January 1, 2021 thru December 31, 2022

#### **PUENTE, PAUL J.**

Houston Gulf Coast Building and Construction **Trades Council** 1301 West 13th St, Suite D Deer Park, TX 77536 (713) 926-4433

Fax: (713) 926-4918 Category: Labor

County: City of Houston

paul@hgcbctc.org

Term: January 1, 2021 thru December 31, 2022

#### **REED, JAMARIO**

**Dollar Tree Family Dollar** 2307 Louisia Street 1213 Houston, TX 77006 (404) 931-1924

**Category**: Business

County: City of Houston jamarioreed@gmail.com

Term: January 1, 2021 thru December 31, 2022

#### **RILEY, MONICA**

The Community Gatekeepers P.O. Box 2082

Missouri City, TX 77459 (281) 235-3933

Category: CBO

**County:** Fort Bend County monicarilev7@amail.com

Term: January 1, 2021 thru December 31, 2022

#### **SCHEINER, DANIELLE**

Conroe Economic Development Council 300 W Davis Street Conroe, TX 77301

(936) 522-3529

**Category:** Economic Development

<u>County</u>: Montgomery <u>scheiner@conroeedc.org</u>

Term: January 1, 2021 thru December 31, 2022

#### SCHMIDT, KERI

Fort Bend Chamber of Commerce 445 Commerce Green Boulevard

Sugar Land, TX 77478 (281) 491-0216

Fax: (281) 491-0112

<u>Category</u>: Business

<u>County</u>: Fort Bend

<u>keri@firtbendcc.org</u>

Term: January 1, 2021 thru December 31, 2022

#### SEGOVIA, VALERIE GARCIA

Director of Outreach and Development Nuclear Power Institute 101 Gateway Blvd, Suite A College Station, TX 77845 979-240-5005

<u>Category</u>: Education <u>County</u>: Matagorda <u>vsegovia@tamu.edu</u> <u>valeriegsegovia@gmail.com</u>

Term: January 1, 2021 thru December 31, 2022

#### SHAW, RICHARD

Harris County Labor Assembly, AFL-CIO Council 1707 Prism Lane Houston, TX 77043-3344 (713) 240-2472

Category: Labor

County: City of Houston

shawtrek@aol.com

Term: January 1, 2021 thru December 31, 2022

#### SHI, ISAAC

Golden Section Technology 808 Travis St, Suite 1406 Houston, TX 77002 (713) 806-3020

Category: Business

County: City of Houston

isaac@gstdev.com

Term: January 1, 2021 thru December 31, 2022

#### STALEY, GIL

The Woodlands Area Economic Development Partnership 9320 Lakeside Blvd., Bldg. 2, Suite 200 The Woodlands, TX 77381

(281) 363-8130
Fax: (281) 298-6874
Category: Business
County: Montgomery
gil.staley@edpartnership.net

Term: January 1, 2021 thru December 31, 2022

#### **TAYLOR, KATHERINE**

Genesys Works - Houston 3100 Main Street, Suite 702 Houston, TX 77002 (713) 341-5777 Category: CBO

<u>County</u>: City of Houston <u>ktaylor@genesysworks.org</u>

Term: January 1, 2021 thru December 31, 2022

#### **VAZQUEZ, LIZANDRA**

Texas Workforce Commission 3555 Timmons Lane, Suite 120 Houston, TX 77027 (713) 688-6890

Category: State Agency

<u>lizandra.vazquez@wrksolutions.com</u> Term: January 1, 2021 thru December 31, 2022

#### WATSON, CAROLYN

William Stamps Farish Fund 1100 Louisiana, Suite 2200 Houston, TX 77002 (713) 757.7313

Category: Business

County: City of Houston carolyn17968@gmail.com

Term: January 1, 2021 thru December 31, 2022

#### **WEBSTER, MICHAEL**

Houston Community College 3100 Main Street Houston, TX 77002 (713) 718-8030

Fax: (713) 718-5018 Category: Education

County: City of Houston michael.webster@hccs.edu

Term: January 1, 2021 thru December 31, 2022

#### **WORKFORCE BOARD KEY STAFF:**

Mike Temple, Director
Brenda Williams, Senior Manager
Michelle Castrow, Program Manager
Susan Dixon, Employer Service Manager
Jenny Johnson, Quality Assurance Manager
Deborah Duke, Administrative Coordinator
Trudy Ray, Grants Management

Houston-Galveston Area Council 3555 Timmons Lane, Suite 120 P.O. Box 22777 Houston, TX 77227-2777

(713) 627-3200 Fax: (713) 993-4578

http://www.wrksolutions.com

## GULF COAST WORKFORCE DEVELOPMENT BOARD COMMITTEES

#### **Audit/Monitoring**

- Guy Robert Jackson Chair
- Vice Chair
- Karlos Allen
- Carl Bowles
- Sara Bouse
- Helen Cavazos
- Cheryl Guido
- Doug Karr
- Ernest Lewis
- Kendrick McCleskey
- Stephanie Nellons-Paige

#### **Budget**

- Willie Alexander Chair
- Gerald Andrews Vice Chair
- Karlos Allen
- Bobbie Henderson
- Guy Robert Jackson
- Doug Karr
- Mike Stewart

#### **By-Laws**

Appointed by Board Chair as needed

#### **Career Office**

- Karlos Allen Chair
- Vice Chair
- Cheryl Guido
- Michael Love

#### **Communications**

- Doug Karr Chair
- Vice Chair
- Willie Alexander
- Karlos Allen
- Gerald Andrews
- Bobbie Henderson
- Guy Robert Jackson
- Rajen Mahagaokar
- Stephanie Nellons-Paige
- Keri Schmidt
- Richard Shaw
- Mike Webster

#### **Education**

- Bobbie Henderson Chair
- Doug Karr Vice Chair
- Karlos Allen
- Sara Bouse
- Helen Cavazos
- Cheryl Guido
- Alan Heskamp
- Jeff LaBroski
- Michael Love
- Edward Melton
- Stephanie Nellons-Paige
- Paul Puente
- Valerie Segovia
- Richard Shaw
- Carolyn Watson

Updated: 12/1/2021 Page 1 of 2

#### **Employer Services**

- Gerald Andrews Chair
- Jeff LaBroski Vice Chair
- Sara Bouse
- Helen Cavazos
- Cheryl Guido
- Alan Heskamp
- Guy Robert Jackson
- Shareen Larmond
- Danielle Scheiner
- Richard Shaw
- Gil Staley

#### **Government Relations**

- Guy Robert Jackson Chair
- Vice Chair
- Gerald Andrews
- Richard Shaw

#### **Nominating**

- Guy Robert Jackson Chair
- Jeff LaBroski Vice Chair
- Alan Heskamp

#### **Oversight Committee**

- Gerald Andrews
- Bobbie Henderson

#### **Procurement**

- Bobbie Henderson Chair
- Doug Karr Vice Chair
- Willie Alexander
- Karlos Allen
- Sara Bouse
- Helen Cavazos
- Cheryl Guido
- Alan Heskamp
- Jeff LaBroski
- Stephanie Nellons-Paige
- Adrian Ozuna
- Richard Shaw
- Gil Staley

#### **Report Card**

Appointed by Board Chair as needed

#### **Strategic Planning**

- Chair
- Vice Chair
- Peter Beard
- Doug Karr
- Kendrick McCleskey
- Dexter McCoy
- Stephanie Nellons-Paige
- Adrian Ozuna
- Paul Puente
- Richard Shaw
- Isaac Shi

## Audit and Monitoring Committee Update for November 2021

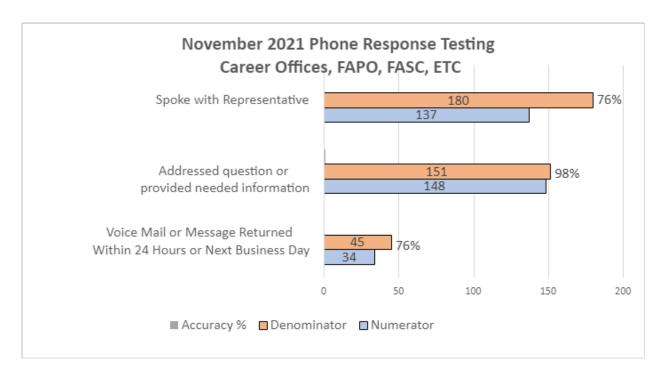
The Audit and Monitoring Committee met on December 1, 2021 at 10:00 a.m. Members - Guy Robert Jackson, Gerald Andrews, Sara Bouse, Carl Bowles, Mark Guthrie, Bobbie Henderson, Cheryl Guido, Doug Karr were in attendance.

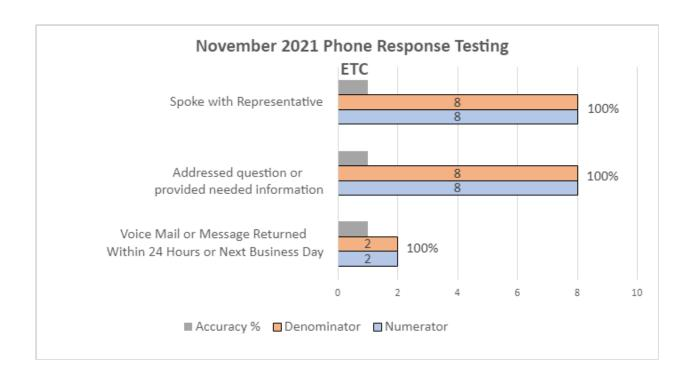
## System Review

The committee reviewed system level performance/production and budget/expenditures.

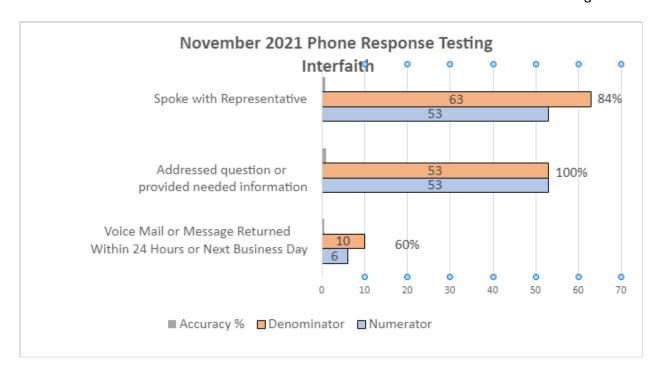
## Responsiveness and Customer Satisfaction

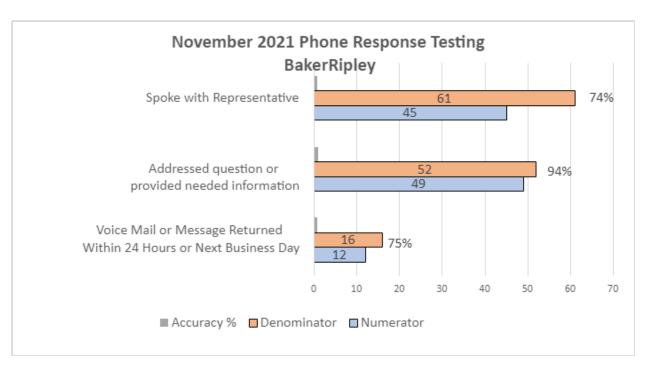
Voice mail responses within 24 hours rose to 76% in November, up from 67% in October 2021. Two contractors, Equus and ETC, responded to 100% of voice mails within 24 hours in November.

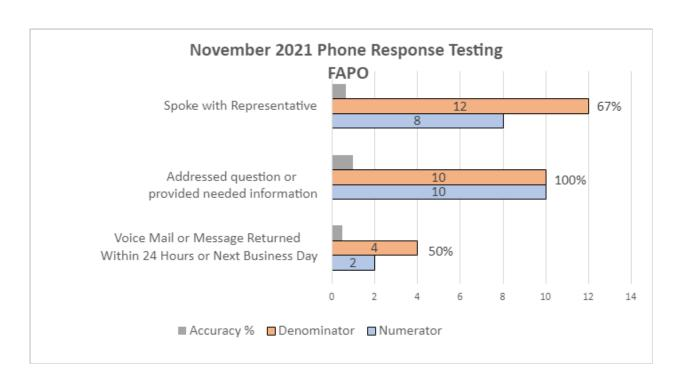















## **Technical Compliance**

We recently completed the final monitoring report for the **Financial Aid Support Center** for 2021 contract year. Eligibility accuracy remains between 98 – 100%, but there continue to be delays processing recertifications and less than 80% of the records reviewed contained staff notes reflecting the actions taken on behalf of the customer.

There were no critical issues identified in the program monitoring report for **Collaborative for Children**.

## Financial Systems and Issues

Financial Monitoring of **Collaborative for Children** completed on July 23, 2021 found inappropriately procured vendors and unallowable expenditures. As a result, Collaborative for Children reimbursed H-GAC \$144,372 for disallowed costs.

## **Next Meeting**

The committee set its next meeting for January 20, 2022 at 9:30 AM

## **Communications Committee**

## Report

## Background

The Communications Committee met on Thursday, December 2, 2021 to review key 2022 tasks for the comprehensive communications strategy and to hear presentations from Outreach Strategists and Savage, the Board's communications contractors.

### **Current Situation**

Committee chair Doug Karr will provide an update from the committee's meeting.

## Gulf Coast Workforce Board Comprehensive Communications Strategy 2022 Key Tasks

Task	Status
Ensure audiences know     Workforce Solutions as the     human capital experts for the     region	
a. Implement brand audit	
recommendations	
b. Use Mobilosoft to respond to	
online reviews timely	
c. Produce educational	
programming for Workforce	
TV; market programming	
broadly, including channels for non-English speakers	
d. Communicate the Workforce	
Solutions story internally;	
provide opportunities for	
staff and employers to share	
feedback	
e. Promote Workforce Solutions	
purpose and offerings via	
social media channels,	
website, meetings, events,	
etc.	
f. Improve and expand social	
media presence	

Task	Status
Improve the Board and     Workforce Solutions' online     presence and virtual service     capacity	
<ul> <li>a. Release RFI and RFP for comprehensive website redesign to include integration with telephone, email, text, social media, chat, and ability of customers to transact business through the website</li> <li>b. Update current web home page prior to redesign to include a basic chat feature, simplify</li> </ul>	
c. Further developing online learning options and back office support and marketing strategies to employers and people	
3. Involve Board members in	
messaging and events	
<ul> <li>a. Report regularly to the Board's Communications Committee about activities and progress toward key tasks</li> <li>b. Develop, plan and execute events with community leaders and influencers and Board members to promote the Board and Workforce Solutions</li> </ul>	

Task	Status
4. Develop and expand capacity for reporting and delivering labor market/economic data, information, and analysis, including developing, planning, and executing events for career, industry or occupation focus months	
5. Assist Board staff in maintaining brand standards and developing additional graphics and collateral, issuing press releases, flyers and other outreach media when necessary	

## **Budget Committee**

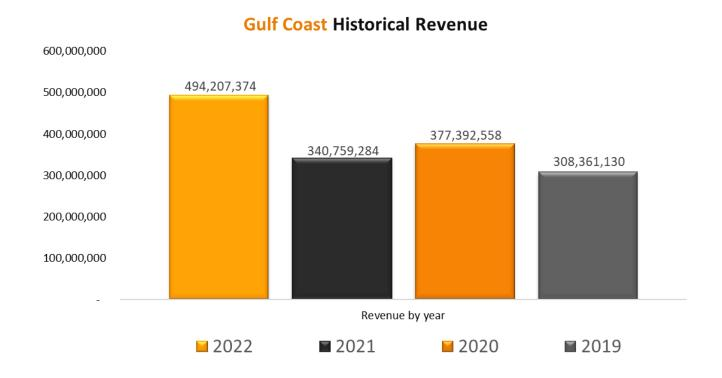
## Proposed 2022 Board Budget

## Background

Each year the Workforce Board approves a budget planning how it will use its revenue to achieve results set out in the Board's strategic plan – competitive employers, an educated workforce, more and better jobs, higher incomes – and to operate Workforce Solutions and leverage results in the region.

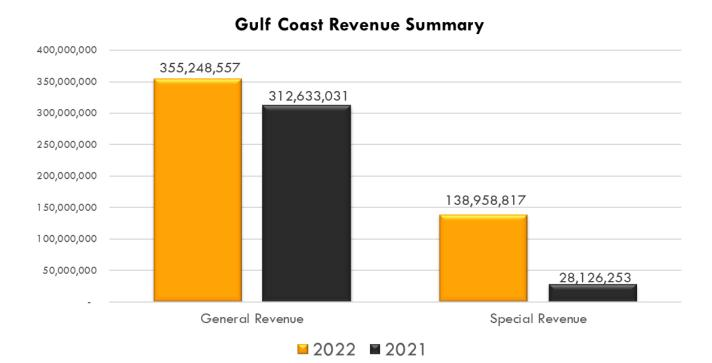
We project a historic increase in dollars available to provide service this coming year. Targeted investments are being made towards our economic recovery which greatly increases resources available for 2022.

The Budget Committee met on Wednesday, November 10, 2021 with Committee Chair Willie Alexander, Committee Vice Chair Gerald Andrews, Board Chair Mark Guthrie, and Bobbie Henderson attending.



## **Current Situation**

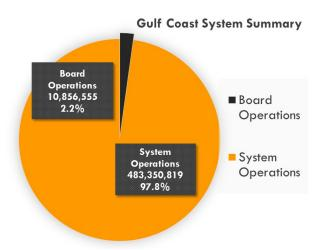
The proposed 2022 budget at just over \$494 million is 45% more than 2021, attributable to increases in both our general revenue and special revenue.



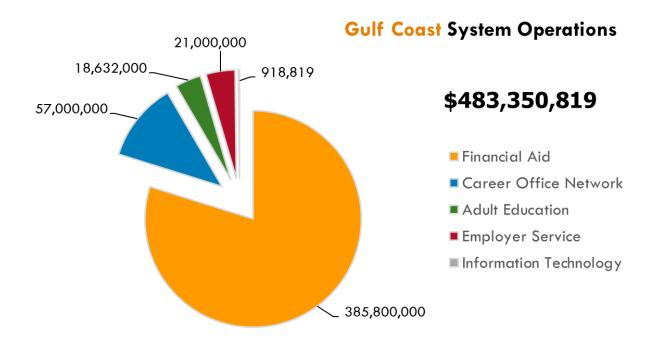
- Our larger formula allotments show the largest increase in early education dollars.
   We project general revenue will be 42.6 million more than in 2021. The general revenue fund contains the primary dollars which power Workforce Solutions.
- Special revenue, funds we consider short-lived or with a limited guarantee of continuance, is considerably higher in 2022. We have received a substantial 110 million dollar investment towards assisting service industry workers with child care over the next year.
- Our efforts to secure funding to provide registered apprenticeship opportunities continue to be successful. We anticipate 2.4 million available to support these activities in FY22.
- We have received a significant bump in available resources to assist with the training needs of trade affected workers.

The proposed 2022 Board budget reserves 2.2% of total revenue for operations at the administrative level. The remaining 97.8% delivers direct service to customers.

Suggested Board operations total \$10,856,555 for 2022 which is a 19.7% increase from the previous year. Recommended system operations have increased to \$483,350,819 which is a 45.7% increase from 2021.

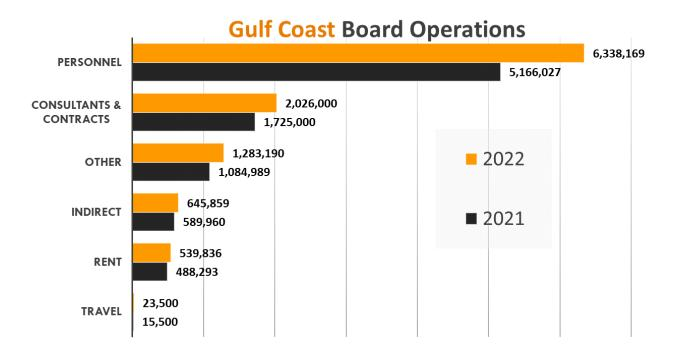


System operations is composed of direct service to employers and people. Proposed 2022 expenditures are in line with contracts the Board approved for Workforce Solutions in August 2021 and include a portion of the funds we plan to use for contracts beginning in the summer and fall of 2022.



• Financial aid, the highest dollar value service for people, represents the large demand for early education, scholarships, work-based learning, and work support in our region. We request increasing financial aid to just under \$386 million.

- We recommend funding the career office network at 57 million, an 11.5% increase from 2021. This increase accommodates the addition of our Next Gen Youth partners.
- We propose adding 3.1 million to Service for Employers and tweaking the category to include efforts in raising the quality of care for early education providers. This activity was previously incorporated under financial aid.
- We propose funding the adult education consortium at just over \$18.6 million dollars. Our consortium includes 14 providers and one lead agency.
- We propose increasing System IT by \$166,067. We continue to make investments in software purchases to enhance outreach, better connect with customer virtually, and upgrade our website.



We are proposing a Board administrative operations budget just under \$10.9 million, an increase of 19.7% from 2021. Board operations represent 2.2% of the total budget.

• The increase in personnel cost results from H-GAC's budgeted merit increase and increased staffing for board operations. H-GAC provides a pool of funds for merit raises in most years. Managers recommend raises based on an evaluation of employees' performance. This year the pool has been set at 4%. The new positions proposed include:

- Early Education Senior Manager, Administrator, and two Senior Planners;
- Risk Manager and Risk Analyst;
- Two Contract Management Planners;
- Information Security Manager;
- Youth Administrator;
- Financial Analyst.
- We propose increasing the amount reserved for contracted financial monitoring activities and public information & outreach efforts. This change results in a \$301,000 increase in consultants and contracted services.
- Shared costs provided by H-GAC represent the changes identified under indirect and other line items. H-GAC is increasing resources towards network security and performance.

#### Results

With these recommendations we expect to:

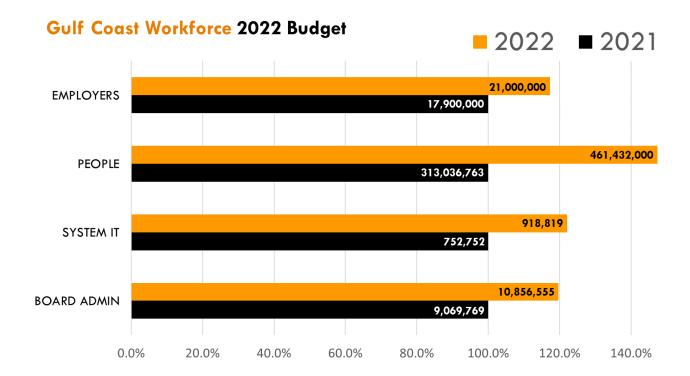
- Serve at least 30,500 employers and 525,000 individuals
- Ensure 19,520 of our employers return for service
- Assist in creating 1,700 new jobs
- Spend at least \$14 million on scholarships for more than 4,500 individuals in high-skill, high-growth occupational training
- Support about 25,000 families and 50,000 children with early education
- Help more than 230,000 individuals go to work
- Raise the incomes of 80,000 by at least 20%
- Help 86% of individuals pursuing a post-secondary education attain a credential (certificate or degree)

#### 2021 Current Performance:

- Served around 24,600 employers and 428,000 individuals
- o 11,968 of our employers return for service
- Assisted in creating 458 new jobs
- Spent at least \$13.2 million on scholarships for more than 3,400 individuals in high-skill, high-growth occupational training
- O Support about 21,700 families and 41,800 children with early education
- Help more than 69,800 individuals go to work
- Raise the incomes of 32,747 by at least 20%
- Help 76.6% of individuals pursuing a post-secondary education attain a credential (certificate or degree)

Action

Approved the proposed 2022 budget in the amount of \$494,207,374.



## Gulf Coast Workforce Board 2022 Budget Source and Use

Source		Use		
General Revenue	355,248,557	Board Operations		10,856,555
Special Federal & State Revenue	138,958,817	System IT		918,819
		Service for Employers		21,000,000
		Service for People		461,432,000
		Financial Aid	385,800,000	
		Career Office Network	<i>57,000,000</i>	
		Adult Education	18,632,000	
Total	\$494,207,374	Total		\$494,207,374

## Gulf Coast Workforce Board 2022 Budget Revenue Summary

	2022	2021	Dollar Change	% Change
<b>General Revenue</b>	355,248,557	312,633,031	42,615,526	13.6%
Child Care	276,421,532	237,251,415	39,170,117	16.5%
Workforce Opportunity and Investment	40,396,464	39,677,835	718,629	1.8%
Temporary Assistance for Needy Families	16,372,036	16,481,070	- 109,034	-0.7%
Employment Service	6,507,008	6,989,845	- 482,837	-6.9%
Trade Act	4,586,859	1,592,659	2,994,200	188.0%
Vocational Rehabilitation	4,200,000	3,833,454	366,546	9.6%
Supplemental Nutrition Assistance	4,064,523	4,287,067	- 222,544	-5.2%
Reemployment Services & Eligibility Assessment	2,197,673	2,118,479	79,194	3.7%
Veterans Employment and Training	502,462	401,207	101,255	25.2%
Special Federal & State Revenue	138,958,817	28,126,253	110,832,564	394.1%
Adult Education	19,647,929	17,837,793	1,810,136	10.1%
Summer Earn and Learn	3,667,000	2,074,619	1,592,381	100.0%
Apprenticeship Texas	2,400,000	400,000	2,000,000	100.0%
NDW Disaster Relief Employment	2,100,000	3,503,535	- 1,403,535	-40.1%
PATHS Walmart Initiative	794,044	1,988,810	- 1,194,766	-60.1%
Child Care - Service Industry Recovery	110,129,844	-	110,129,844	100.0%
JOBS Plus	120,000	-	120,000	100.0%
Texas Industry Partnership	100,000	-	100,000	100.0%
WIOA Alternative	-	1,924,224	- 1,924,224	-100.0%
Outreach Specialist		397,272	- 397,272	-100.0%
	494,207,374	340,759,284	153,448,090	45.0%

## Gulf Coast Workforce Board 2022 Budget Budget Overview

	2022	2021	% of Total 2021 Budget	Dollar Variance from 2021	% Variance from 2021
<b>Board Operations</b>	10,856,555	9,069,769	2.2%	1,786,786	19.7%
Personnel	6,338,169	5,166,027	1.3%	1,172,142	22.7%
Indirect	645,859	589,960	0.1%	55,899	9.5%
Consultants & Contracts	2,026,000	1,725,000	0.4%	301,000	17.4%
Travel	23,500	15,500	0.0%	8,000	51.6%
Rent	539,836	488,293	0.1%	51,543	10.6%
Capital Equipment	-	-	0.0%	, -	100.0%
Other	1,283,190	1,084,989	0.3%	198,201	18.3%
System Operations	483,350,819	331,689,515	97.8%	151,661,304	45.7%
Service for Employers	21,000,000	17,900,000	4.2%	3,100,000	17.3%
Service for People					
Financial Aid	385,800,000	240,348,763	78.1%	145,451,237	60.5%
Career Office Network	57,000,000	55,550,000	11.5%	1,450,000	2.6%
Adult Education	18,632,000	17,138,000	3.8%	1,494,000	8.7%
System IT	918,819	752,752	0.2%	166,067	22.1%
Total	494,207,374	340,759,284	100.0%	153,448,090	45.0%

## Gulf Coast Workforce Board 2022 Budget Proposed Budget Detail

	Board Operations				
	2022	2021	Dollar Variance	Percent Variance	
Consultants	2,026,000	1,725,000	301,000	17%	
Legal Services	15,000	15,000	-	0%	
Audit	35,000	35,000	-	0%	
Financial Monitoring	1,126,000	925,000	201,000	22%	
Public Information & Outreach	850,000	750,000	100,000	13%	
Other	1,283,190	1,084,989	198,201	18%	
Supplies	6,000	12,800	- 6,800	-53%	
Meeting Expenses	9,000	18,000	- 9,000	-50%	
Books & Publications	1,500	1,500	-	0%	
Maintenance & Repair	4,000	4,000	-	0%	
Software	2,500	2,500	-	0%	
Licenses & Permits	800	800	-	0%	
Communications	42,000	42,000	-	0%	
Postage & Delivery	12,800	12,800	-	0%	
Subscriptions & Dues	20,000	20,000	-	0%	
Expendable Equipment	35,000	29,900	5,100	17%	
Legal Notices	12,000	12,000	-	0%	
Employee Recruitment	1,800	1,000	800	80%	
Employee Development	45,000	45,000	-	0%	
Internal Services	471,535	472,088	- 553	0%	
Network Services	619,255	410,601	208,654	51%	
System IT	918,819	752,752	166,067	22%	
Personnel	186,219	270,082	- 83,863	-31%	
Wide Area Network	215,000	235,000	- 20,000	-9%	
Software	504,000	239,070	264,930	111%	
Maintenance and Repair	10,000	5,000	5,000	100%	
Security Training	3,600	3,600	-	0%	

## Employer Service Committee Contract Amendment

## Background

Adaptive Construction Solutions is a new contractor for Workforce Solutions, resulting from our recent procurement. ACS is the principal marketing and sales force for Workforce Solutions, responding to employers' needs for skilled workers by providing professional advice and consultation providing real-time labor market intelligence and current information about area employers' wants and needs to the entire Workforce Solutions system.

ACS provides employers with information and professional consultancy on human resources needs – including talent acquisition, development, and retention.

## **Current Situation**

As a result of bringing on a new contractor and the need to provide service for employers in new and innovative ways, we are requesting additional funds up to \$1,382,000 for an additional 13 staff members and associated operational costs. The additional funds will assist us in:

- Ensuring high-level relationships with chambers, EDCs, and business associations throughout the region
- Introducing new businesses to Workforce Solutions (increasing market share)
- Outreaching and expanding services to at least 64% of the 29,5000 companies that we served last year (ensuring repeat business)
- Creating an additional 1,700 new jobs in the Gulf Coast region
- Creating new opportunities with employers as part of our talent development efforts

## Action

Approve amending contract with ACS by up to \$1,382,000 for a total contract not to exceed \$4,882,000.

# Employer Service Committee Work Search Requirement

## Background

Individuals who are receiving unemployment compensation are required, with some exceptions, to be available for and looking for work to continue receiving benefits. The state sets a basic number of required weekly job searches that an individual must make, and workforce boards can change that number – increasing it or decreasing it.

In the past, the Board has considered the required weekly job search requirement annually and set a level for the coming year. The pandemic has of course interrupted that process as all job search requirements were suspended. The Workforce Commission has reinstated the basic number of searches and asked us to provide a description of the rationale that we will use in adjusting the requirement.

## **Current Situation**

We have developed a process that uses the most currently available labor market data for open jobs and unemployed individuals. At its November 30 meeting, the Employer Service Committee reviewed and discussed that process, the requirements for weekly job searches, and the impact of those requirements on employers and individuals. The Committee recommends:

- The Employer Service Committee use data from the labor market analysis tool once a year to review the state of the labor market and the work search requirement; and
- 2. The Committee recommend to the Board a required number of weekly job searches for the coming year based on (1) the labor market situation, (2) a consideration for the administrative burden the requirement places on employers, particularly employers in less-populated areas of the region, and (3) the time needed to notify recipients of any changes to the requirement.

In addition, the Committee recommends to the Board that it adopt a requirement for 2022 of at least three job searches every week for unemployment compensation recipients.

## Action

Adopt Employer Service Committee recommendation for determining weekly job search requirements and set the required level for 2022 at three job searches every week.

# Nominations Committee 2022 Board Officers

## Background

Each year the Board chooses members to be its officers: the Chair, and three Vice Chairs. Beginning in October, the Nominations Committee issues a call for nominations for each of the four officer positions.

The next page shows the section of the bylaws that concern Board officers.

## **Current Situation**

Nominations Committee chair Guy Jackson will provide a report from the committee and conduct the election of 2022 Board officers.

## Action

Elect 2022 Board officers: Chair and three Vice Chairs.

(Excerpted from the Gulf Coast Workforce Board Bylaws)

## ARTICLE VII OFFICERS

#### A. Officers.

The officers of the Board will be a Chair and three Vice Chairs. Vice Chairs may be assigned functional responsibilities by the Chair.

#### B. Election and Term.

Chair and Vice Chairs will be elected by majority vote of Board members present and voting at a regular meeting designated by the Board for elections. Each officer serves a one-year term.

#### C. Election Procedures.

- The Chair will appoint a nominating committee to solicit nominations for officers from among its members. Members desiring to serve as officers will submit their names, resumes, and the offices which they wish to hold to all members.
- At the first Board meeting of each year, the membership will vote on those names submitted by the nominating committee and any nominations from the floor.

#### D. Chair.

- 1. The Board Chair must come from among the representatives of private business on the Board.
- 2. The Chair presides at meetings, appoints committees, certifies the quorum, and takes other duties as the Board may assign.

#### E. Vice Chair.

- 1. The Vice Chairs may come from any membership category on the Board.
- 2. The Vice Chairs each in turn act in absence of the Chair.

## F. <u>Vacancies</u>.

The Board will elect a successor to fill the unexpired term of any officer.

### G. Removal.

Any officer may be removed from office by a two-thirds vote of the members present at the meeting following the meeting at which the motion is made to remove the officer.

## **Outreach and Communications**

## December 2021 Update

During October and November, we used our social media to support workforce development initiatives including:

- National Manufacturing Day
- National Disability Employment Awareness Month
- White Cane Day
- Construction Career Awareness
- Hiring Red, White & You!
- National Apprenticeship Week

The Texas Workforce Commission included us in their social media video for Hiring Red, White & You <a href="https://youtu.be/-9DVEv9MPcl">https://youtu.be/-9DVEv9MPcl</a>.

Followers	March 2020	November 2021	Growth
Facebook	3,531	9,301	163%
Instagram	663	2,539	283%
Twitter	1,460	1,673	15%
LinkedIn	1,473	4,282	191%

From mid-October to mid-November, news media coverage was dominated by the Houston Astros' World Series run, followed by the tragedy of the Astroworld Festival concert deaths. During the last two months, Workforce Solutions was included in over 40 media segments, generating over 4.5 million total views with a value of over \$1.1 million. Below are some highlights:

Date	Outlet	Story	Link
10/01/2021	Fox 26 Houston	Manufacturing Day	https://youtu.be/9jHW8WHXP3o
10/07/2021	ABC 13	Child Care Assistance	https://abc13.co/3mgQNoj
10/08/2021	Fox 16 Houston	Start My VR	https://youtu.be/t3gnp-FKuUM
10/11/2021	Fox 26 Houston	National Jobs Report	https://bit.ly/3I4wPG8
10/15/2021	Fox 26 Houston	Service Industry Recovery	https://youtu.be/0eT-gghJmv0
10/19/2021	ABC 13	Alvin: ACC Process Tech	https://abc13.co/3rh4mqF
10/19/2021	ABC 13	Alvin: Reintegration	https://abc13.co/3nmDZw7

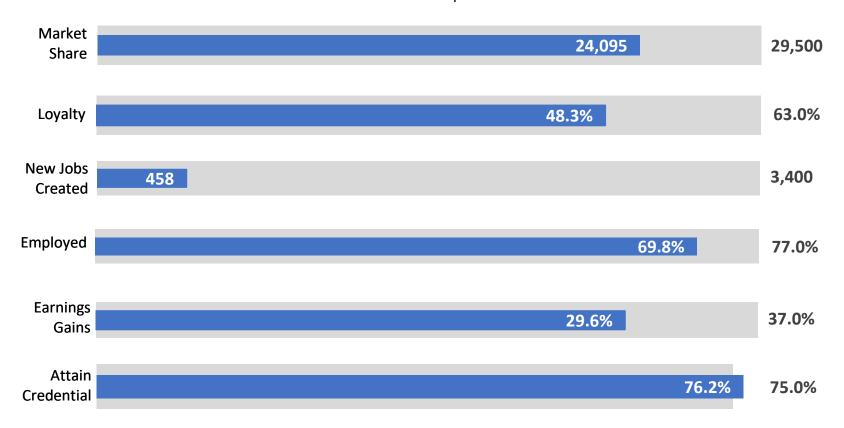
Date	Outlet	Story	Link
10/22/2021	Fox 26 Houston	Second Chance Employment Resources	https://youtu.be/RANdMUWlum4
10/29/2021	Fox 26 Houston	Construction Careers	https://youtu.be/U5izxQDhYXo
10/29/2021	Houstonia Magazine	Hiring Red, White & You	https://bit.ly/3FVbqNU
10/31/2021	KPRC-2 Newsmakers	Hiring Red, White & You	https://bit.ly/319cgYP
11/03/2021	Fox 26 Isiah Factor	Hiring Red, White & You	https://bit.ly/3Ihtf1M
11/03/2021	Univision	Hiring Red, White & You	https://bit.ly/3FW9u7W
11/04/2021	Univision	Service Industry Recovery Child Care	https://youtu.be/DlluX0KTj-8
11/05/2021	Fox 26 Houston	Hiring Red, White & You	https://youtu.be/mDNOWsL0AMw
11/12/2021	Fox 26 Houston	Holiday Hiring	https://youtu.be/rplvKiCTWhA
11/15/2021	ABC 13	Infrastructure Jobs	https://abc13.co/3cf9Cma
11/19/2021	Fox 26 Houston	Apprenticeships	https://youtu.be/mDNOWsL0AMw
11/19/2021	Univision	Holiday Hiring	https://youtu.be/gvla_o7cMus
11/22/2021	ABC 13	Celebrating Success – Andrea Burts	https://abc13.co/3HYWj7T
11/23/2021	ABC 13	Celebrating Success – Florine Kamdem	https://abc13.co/3rdNMbn
11/24/2021	ABC 13	Celebrating Success – Oswaldo Avendano	https://abc13.co/3FWaXv2
11/25/2021	ABC 13	Celebrating Success – Childcare Scholarships	https://abc13.co/3HU8iUe
11/26/2021	ABC 13	Celebrating Success – Partnership Recap	https://youtu.be/0AUbRK38v0I

As a reminder, you can find the weekly webcast with ABC 13 live on Thursdays at 11:30 am online or via the ABC 13 Houston connected TV app.

Date	Торіс	Link
10/7/2021	Child Care Assistance	https://abc13.co/3bfTGiS
10/14/2021	Disability Awareness: Start My VR	https://abc13.co/311CQTH
10/21/2021	ABC Localish: Alvin	https://abc13.co/3nhSwt1
10/28/2021	September Jobs Report	https://abc13.co/3141HWW
11/04/2021	Hiring Red, White & You!	https://abc13.co/3ldyRu4
11/11/2021	Veterans Day	https://abc13.co/3riBHBQ
11/18/2021	National Apprenticeship Week	https://abc13.co/319odO2

### **Performance Measures**

October 2020 to September 2021



## **Production Measures**

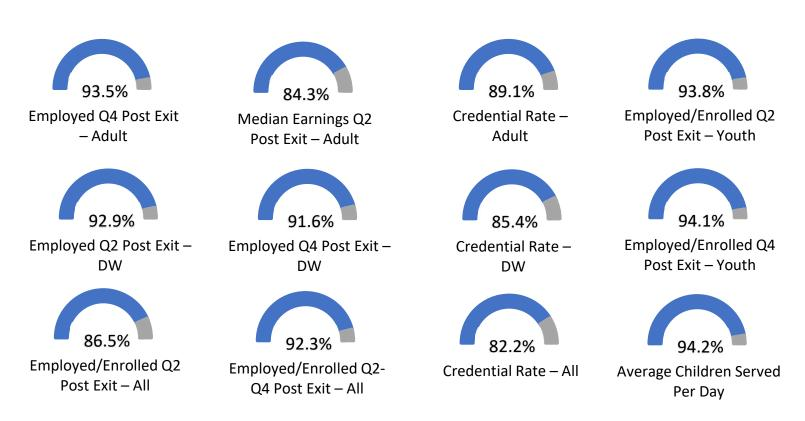
**15** 

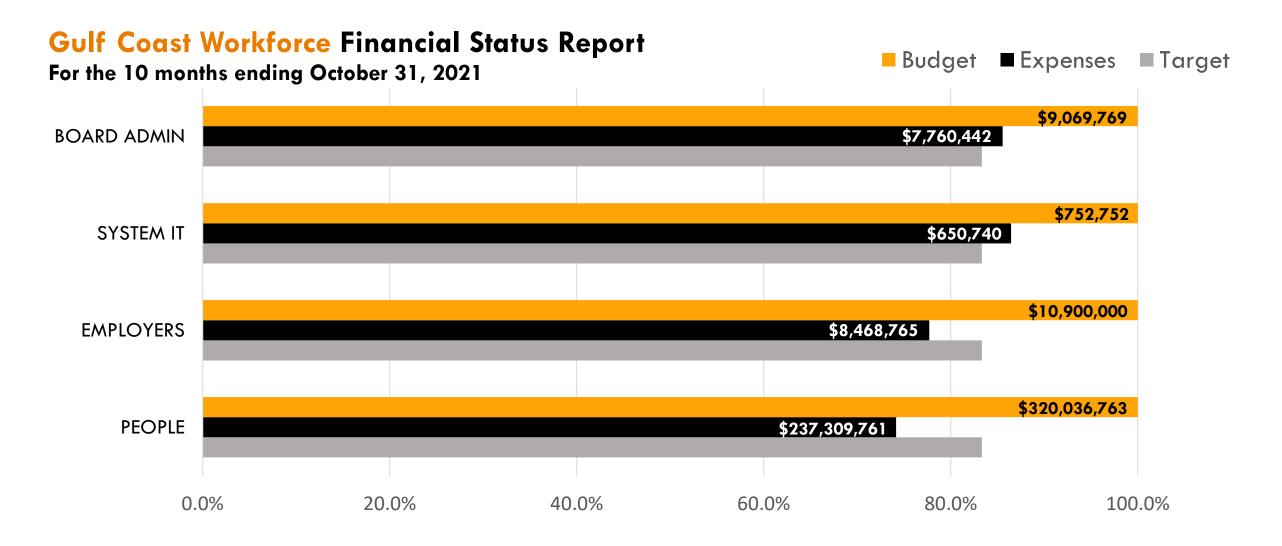
27

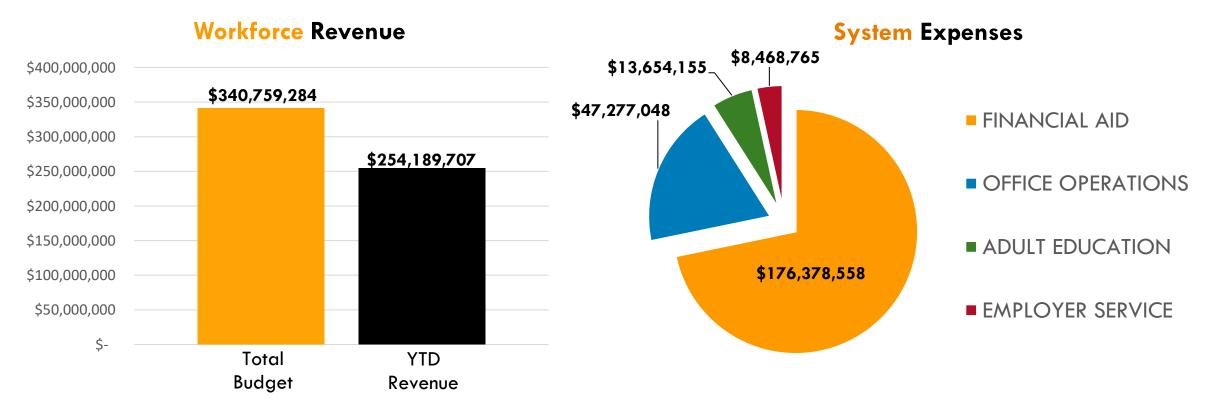
Number of measures meeting or exceeding

#### Measures that require additional focus

October 2020 to September 2021









HOUSTON-THE WOODLANDS-SUGAR LAND METROPOLITAN STATISTICAL AREA Visit our website at www.wrksolutions.com

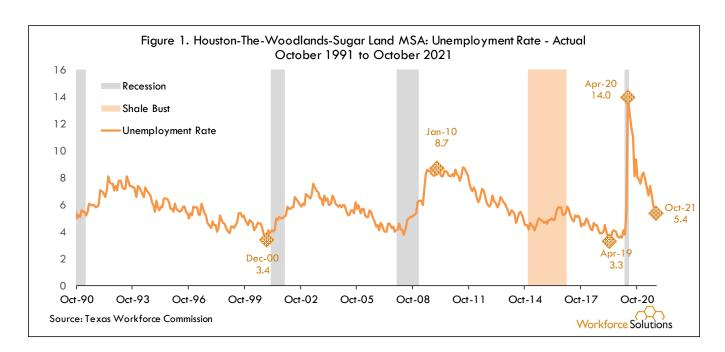
Labor Market Information
October 2021 Employment Data

#### **Unemployment Rates**

The rate of unemployment in The Houston-The Woodlands-Sugar Land MSA fell two-tenths of a percentage point to 5.4 percent in October, see figure 1. The local rate of unemployment continues to be higher than the state and national rate due to its large concentration of businesses in the energy industry and slow recovery despite strong oil prices. The current rate of unemployment was nearly four percentage points lower than it was a year earlier with 119,361 more employed and 88,065 fewer unemployed.

#### **Unemployment Rate (Actual)**

	OCT 2021	SEP 2021	OCT 2020
Civilian Labor Force	3,454,769	3,438,106	3,423,473
Total Employed	3,269,877	3,246,669	3,150,516
Unemployed	184,892	191 <b>,</b> 437	272,957
Unemployment Rate	5.4%	5.6%	8.0%
Texas	4.8%	4.9%	6.9%
U.S.	4.3%	4.6%	6.6%



October employment data is scheduled to be released by the Texas Workforce Commission December 17, 2021.

#### **Pandemic Job Recovery Update**

The pandemic took a huge toll to labor markets around the world with payrolls in the Houston-The Woodlands-Sugar Land MSA experiencing an unprecedented loss of 361,400 jobs during March and April of 2020, down 11.32 percent. By October 2021 payrolls in the H-W-S MSA remained 2.9 percent below what they were just prior to the pandemic in February 2020 having recovered some 269,000 jobs or 74.4 percent of the total number of jobs lost.

Recovery has been uneven across the various industry sectors. Transportation, Warehousing, and Utilities was the fastest recovering industry sector due to an overall trend of increased online shopping that was already underway and additional demand created by the pandemic. In addition to Transportation, Warehousing, and Utilities, where all jobs lost were recovered by October 2020, three more major industry sectors were added to the list of fully recovered this month including: Professional and Business Services, Retail Trade, and Education and Health Services. Leisure and Hospitality and Other Services, industry sectors that deal directly with the public, have also made healthy progress in job recovery recovering 81.2 percent and 99.3 percent respectively. While Construction reported a substantial increase in October of 3,100 jobs it is currently reporting the largest shortfall of jobs since the pandemic began, down 30,600 jobs.

Many businesses with ties to the energy sector, whether affiliated with upstream, downstream, or any of its related products, have experienced weaker recovery rates. Recent increases in energy prices and the resulting increases in drilling activity are finally starting to generate hiring in the various related industry sectors.

#### Job Recovery - Actual

	March and April	May 2020 through Oct 2021	Jobs Left	Percent
Industry Sector	Increase (Decrease)	Increase (Decrease)	to Recover	Recovered
H-W-S MSA Total	-361,400	269,000	92,400	74.4%
Education and Health Services	-45,700	50,600	-4,900	110.7%
Professional and Business Services	-41,400	41,900	-500	101.2%
Retail Trade	-40,000	40,400	-400	101.0%
Transportation, Warehousing, and Utilities	-4,300	20,500	-16,200	100.0%
Other Services	-30,200	30,000	200	99.3%
Leisure and Hospitality	-127,900	103,900	24,000	81.2%
Financial Activities	<i>-7,</i> 800	3,400	4,400	43.6%
Wholesale Trade	-8,900	1,500	7,400	16.9%
Information	-4,500	700	3,800	15.6%
Mining and Logging	-6,100	-600	6,700	0.0%
Government	-9,100	-5,200	14,300	0.0%
Manufacturing	-11,500	-11,500	23,000	0.0%
Construction	-24,000	-6,600	30,600	0.0%
United States Total	-20,717,000	18,966,000	1,751,000	91.5%

#### Job Recovery - Seasonally Adjusted

	March and April	May 2020 through Oct 2021	Jobs Left	Percent
Industry Sector	Increase (Decrease)	Increase	to Recover	Recovered
H-W-S MSA	-371,400	257,100	114,300	69.2%
United States	-22,362,000	18,158,000	4,204,000	81.2%

#### Nonagricultural Employment - Actual

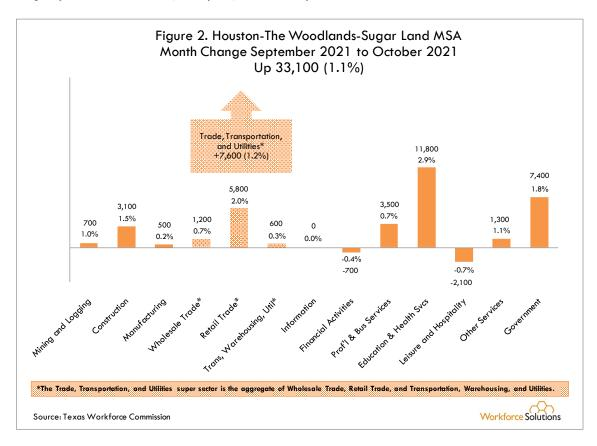
#### A note on revisions

Total Nonfarm employment growth for September was revised downward indicating some 35.5 percent fewer jobs were added over the month for an increase of 17,600 jobs or 0.6 percent instead of the originally estimated increase of 27,300 jobs or 0.9 percent. Largest downward revisions were in Government, down 4,700 jobs, Leisure and Hospitality, down 1,500 jobs, and Education and Health Services, down 1,500 jobs. The only substantial favorable revisions were found in Financial Activities, up 600 jobs, Transportation, Warehousing, and Utilities, up 400 jobs, and Other Services, up 300 jobs.

#### Over the Month

Total Nonfarm Employment in the H-W-S MSA was up 33,100 jobs over the month, up 1.1 percent, making it the second largest October increase on record behind last year's record increase of 35,900 jobs driven by recovery from the pandemic. While October gains over the last two years have been tied to pandemic recovery, the Houston MSA also reported a similar increase of 1.1 percent in 2017 during recovery from Hurricane Harvey.

Largest contributors to the increase were related to seasonal gains in education with Education and Health Services up 11,800 jobs or 2.9 percent and Government up 7,400 jobs or 1.8 percent. Trade, Transportation, and Utilities was also a major contributor with payrolls up 7,600 jobs or 1.2 percent in preparation for the holiday season. Additional contributors included Construction, up 3,100 jobs over the month, and Mining and Logging reporting its third consecutive increase for a three-month total gain of 3,200 jobs. As for losses, Leisure and Hospitality incurred a seasonal loss of 2,100 jobs or 0.7 percent and within the Financial Activities industry sector, which reported a net loss of 700 jobs, Real Estate and Rental and Leasing reported a loss of 1,400 jobs, down 2.4 percent.



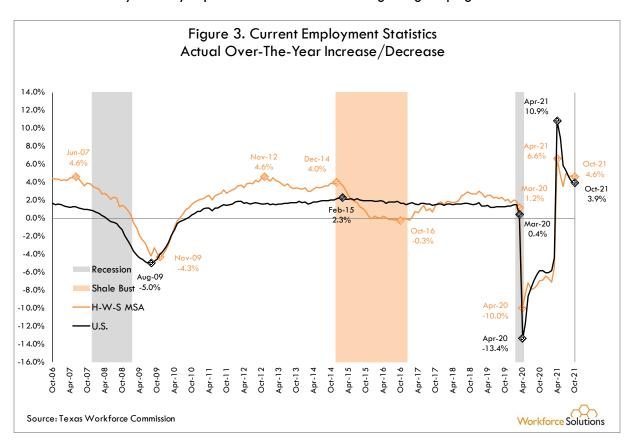
#### Over the Year

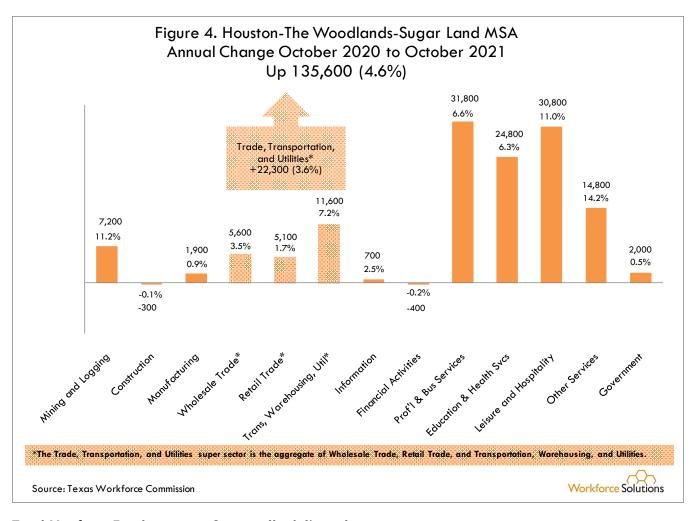
Total Nonfarm Employment in the H-W-S MSA was up 135,600 jobs over the year in October with the pace of job growth falling slightly by one-tenths of a percentage point to 4.6 percent, see figure 3 and 4. The local pace of job growth was higher than the national pace which fell one-half of a percent to 3.9 percent.

Job growth was positive in all but two major industry sectors. The top three contributors to the increase were Professional and Business Services, up 331,800 jobs or 6.6 percent, Leisure and Hospitality, up 30,800 jobs or 11.0 percent, and Education and Health Services, up 24,800 jobs or 6.3 percent. Trade, Transportation, and Utilities followed closely with an increase of 22,300 jobs or 3.6 percent with half of the increase in Retail Trade, up 11,600 jobs or 7.2 percent. Other Services was reporting the strongest job growth with payrolls up 14,800 jobs or 14.2 percent. The only declines were minimal and found in Construction, down 300 jobs or 0.1 percent, and Financial Activities, down 400 jobs or 0.2 percent.

For a complete list of current, month-ago, and year-ago employment estimates see pages 28 & 29.

Additional comments by industry super sector can be found beginning on page 7.

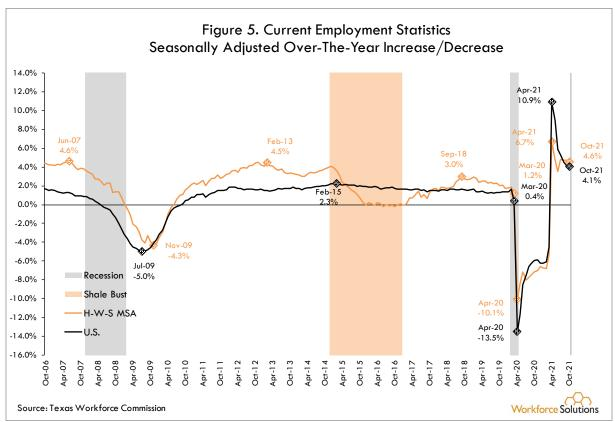


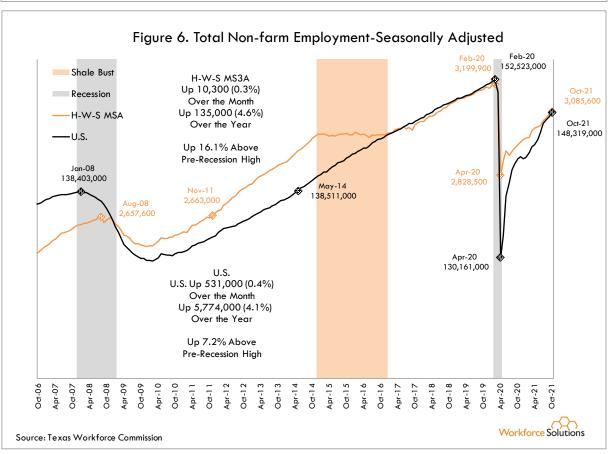


#### Total Nonfarm Employment - Seasonally Adjusted

Seasonally adjusted estimates for the H-W-S MSA and U.S. seen in figure 5 and 6 provide an additional view of growth trends removing the erratic month-to-month seasonal patterns. Total Nonfarm Employment in the H-W-S MSA was up 10,300 jobs or 0.3 percent over the month in October with payrolls up 135,000 jobs or 4.6 percent over the year. Total Nonfarm Employment at the national level was up 531,000 jobs or 0.4 percent over the month and 5,774,000 jobs or 4.1 percent over the year.

Long-term job growth in the H-W-S MSA continues to outpace that of the nation. Payrolls in the H-W-S MSA are currently up 16.1 percent above their peak prior to The Great Recession while payrolls at the national level are only up 7.2 percent.



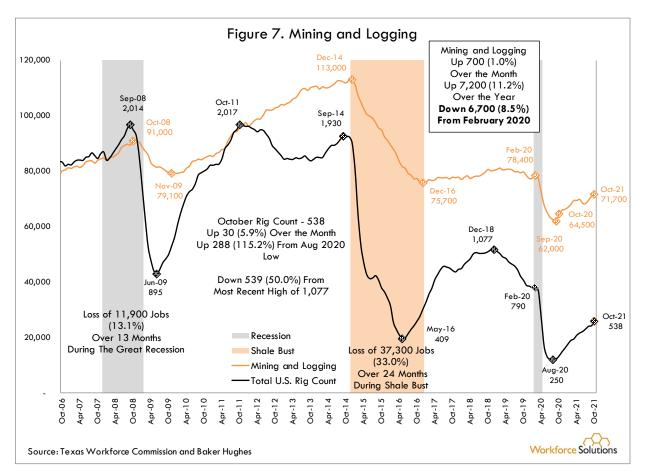


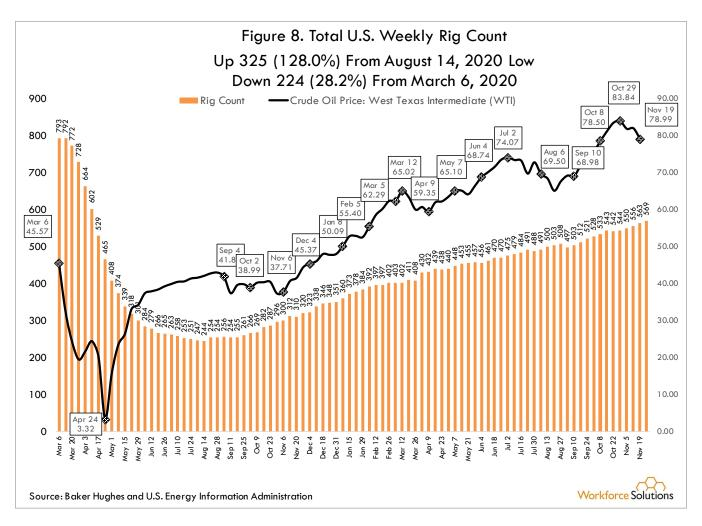
#### **Details by Industry Sector**

**Mining and Logging** managed an increase for the third consecutive month adding 700 jobs in October, up 1.0 percent. Gains were found in Support Activities for Mining, up 400 jobs or 1.2 percent, and Oil and Gas Extraction, up 300 jobs or 0.9 percent.

Mining and Logging was the third fastest growing industry sector with payrolls up 7,200 jobs or 11.2 percent over the year. Most of the growth was in Support Activities for Mining driven by increases in drilling activity, up 5,100 jobs or 17.5 percent over the year. The second largest contributor to the increase was Oil and Gas Extraction, up 1,200 jobs or 3.5 percent. The remainder of the increase was in undefined areas of Mining and Logging. While Mining and Logging payrolls are up 9,700 jobs or 15.6 percent from a low of 62,000 in September 2020, they remain some 6,700 jobs or 8.5 percent lower than what they were just prior to the pandemic in February 2020, see figure 7.

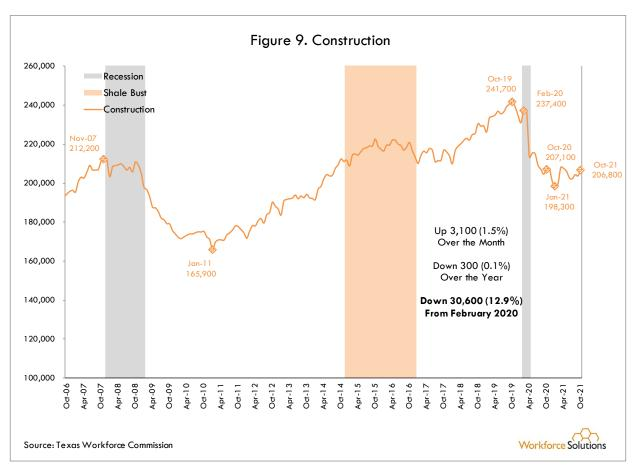
The average U.S. rig count rose for the fourteenth consecutive month in October, up by 30 to 538. The monthly rig count was down 539 (50.0%) from the most recent high of 1,077 in December 2018. Looking at rig counts on a weekly basis there was a slight decline due to Hurricane Ida recently, but the overall number of active rigs are up 128.0 percent since hitting a bottom during the week of August  $14^{th}$ , see figure 8.





**Construction** reported an increase of 3,100 jobs or 1.5 percent in October. The industry sector adds jobs in October during most years with a historical average increase of 1.2 percent. Increases were found in Construction of Buildings, up 1,200 jobs or 2.7 percent, and Heavy and Civil Engineering Construction, up 1,900 jobs or 3.8 percent. According to the Eleventh District Beige Book of the Federal Reserve Bank of Dallas, labor challenges and supply shortages remained widespread.

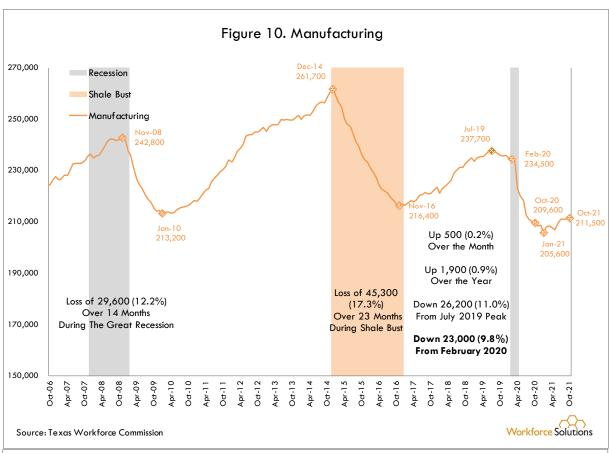
Construction was one of two major industry sectors to report a year-over-year loss in October, down 300 jobs or 0.1 percent. Losses were found in Construction of Buildings, down 900 jobs or 1.9 percent, and Specialty Trade Contractors, down 1,400 jobs or 1.3 percent. An increase of 2,000 jobs or 4.0 percent in Heavy and Civil Engineering Construction helped offset overall declines. Payrolls remain well below what they were just prior to the pandemic, down 30,600 jobs or 12.9 percent from February 2020, see figure 9.

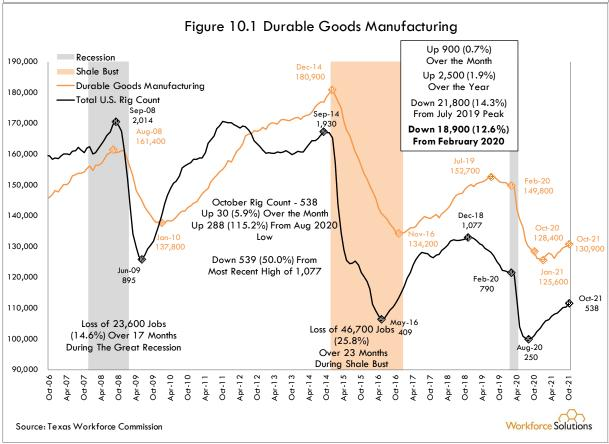


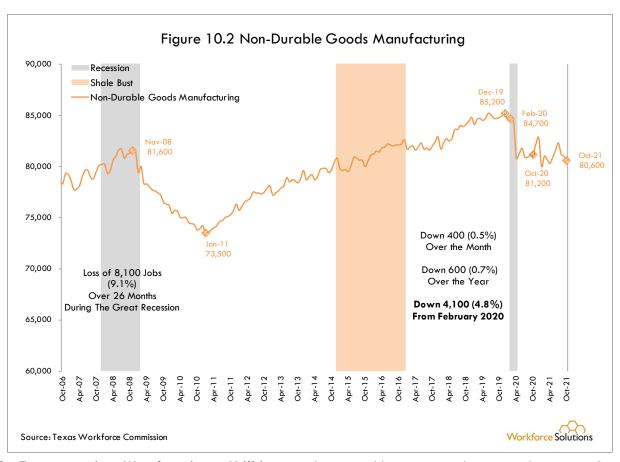
**Manufacturing** reported an increase for the fifth consecutive month in October, up 500 jobs or 0.2 percent. Durable Goods Manufacturing was responsible for the increase in support of increased drilling activity, up 900 jobs or 0.7 percent. Non-durable Goods Manufacturing reported a loss of 400 jobs, down 0.5 percent.

Manufacturing reported an over-the-year increase for the second consecutive month in October, up 1,900 jobs or 0.9 percent. All the increase was in Durable Goods Manufacturing, up 2,500 jobs or 1.9 percent. Payrolls in Durable Goods Manufacturing remain down 18,900 jobs or 12.6 percent from what they were just before the pandemic began in February 2020, see figure 10.1. Non-durable Goods Manufacturing was reporting a loss of 600 jobs over the year, down 0.7 percent, see figure 10.2. Manufacturing's decline began prior to the pandemic back in August 2019, not long after the active rig count began to decline. Payrolls in Manufacturing hit a low in January 2021 and were struggling to see any substantial growth until recent months, see figure 10.

The Houston Purchasing Managers Index indicates overall economic activity in Houston continued to expand in October rising 1.5 points over the month to 61.0. The Houston PMI provides a measure of current economic activity in the greater Houston area and a forecast of likely shifts in activity over the next several months. Readings over 50 generally indicate goods producing industry expansion over the near term, while readings below 50 show coming contraction. Readings above 45 correlates with expansion of the Houston-The Woodlands-Sugar Land Business Cycle Index.

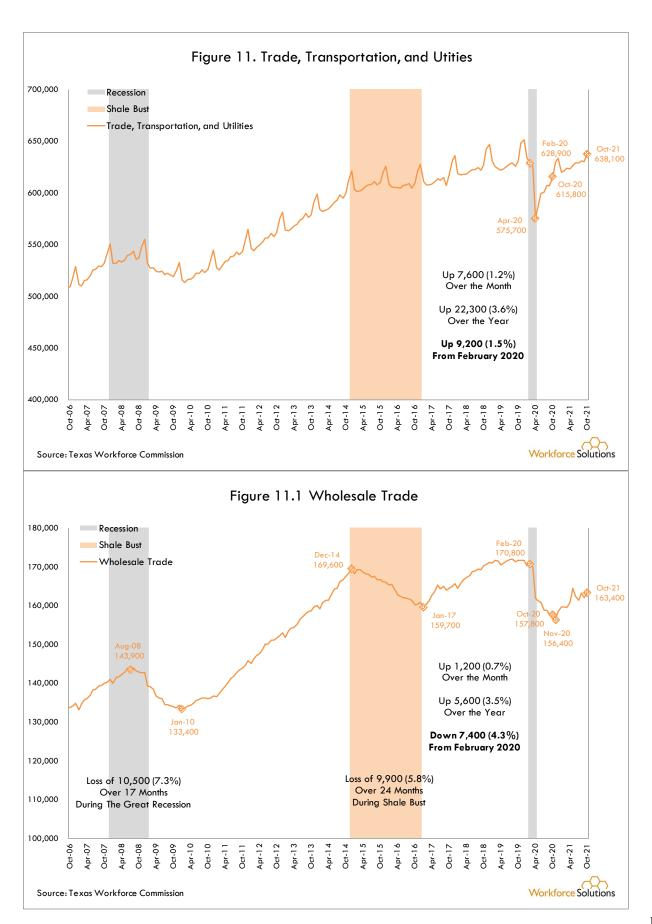


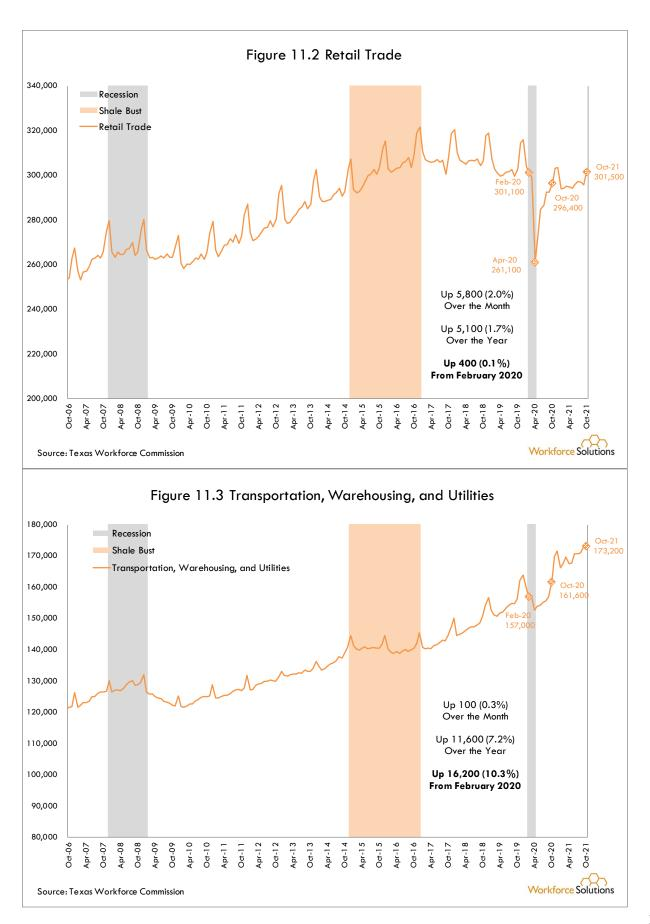




**Trade, Transportation, Warehousing & Utilities** was the second largest contributor to job gains in October as businesses prepared for the holiday season with payrolls up 7,600 jobs. While the 1.2 percent October increase was much stronger than the historical average of 0.6 percent it was much like gains in recent years. Retail Trade was the primary contributor to the increase a seasonal addition of 5,800 jobs, up 2.0 percent. Wholesale Trade was also a contributor to the increase, up 1,200 jobs or 0.7 percent. Transportation, Warehousing and Utilities also reported an increase of 600 jobs or 0.3 percent.

Trade, Transportation, and Utilities was the fourth largest gaining industry super sector in October, up 22,300 jobs or 3.6 percent over the year, see figure 11. Some 52.0 percent of the increase was in Transportation, Warehousing, and Utilities where payrolls were up 11,600 jobs or 7.2 percent, see figure 11.3. Overall increases in Transportation, Warehousing and Utilities were held back by a loss of 400 jobs, 3.3 percent, in Pipeline Transportation. Wholesale Trade was the second largest contributor of the increase with payrolls up 5,600 jobs or 3.5 percent over the year, see figure 11.1. Retail Trade accounted for the remainder of the increase, up 5,100 jobs or 1.7 percent over the year, see figure 11.2. Clothing and Clothing Accessories Stores, the hardest hit retail sector during the initial phases of the pandemic, was the largest contributor to gains in Retail Trade with payrolls up 2,500 jobs or 11.1 percent, followed by Food and Beverage Stores and General Merchandise Stores, up 2,000 jobs each. While payrolls in Wholesale Trade and Retail Trade remain below what they were just prior to the pandemic in February 2020, payrolls in Transportation, Warehousing, and Utilities recovered all jobs lost and added an additional 16,200 jobs, up 10.3 percent.

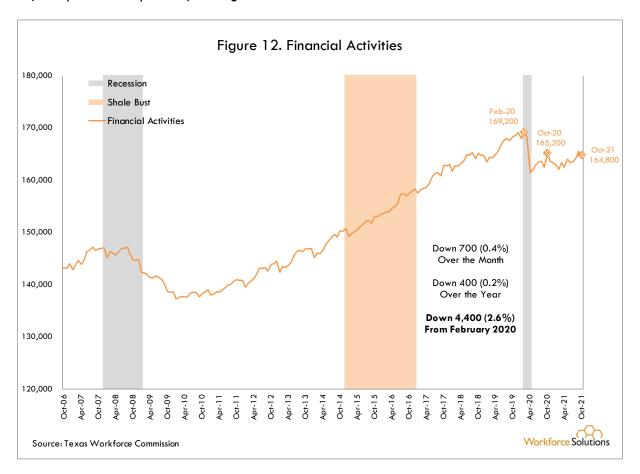


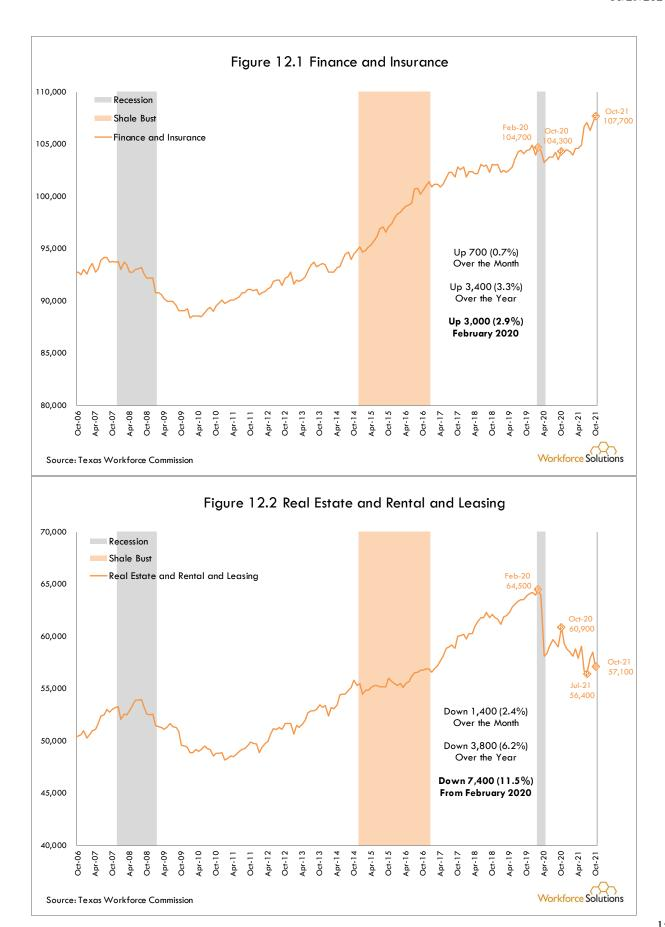


Payrolls in **Information** were unchanged in October and up 700 jobs or 2.5 percent from a year ago. The Telecommunications sub-sector was reporting a slight loss of 100 jobs over the year holding back overall gains. Increases cannot be narrowed down specifically but were somewhere within areas such as software publishing, data processing hosting, motion picture and sound recording and related services, and newspaper and periodical publishing. Payrolls in Information are down 3,800 jobs or 15.6 percent from what they were in February 2020.

**Financial Activities** reported a loss of 700 jobs or 0.4 percent in October. The industry sector manages to add jobs during most years. Real Estate and Rental and Leasing was responsible reporting its second largest over-the-month loss on record, down 1,400 jobs or 2.4 percent. Finance and Insurance managed an increase of 700 jobs helping offset declines, up 0.7 percent.

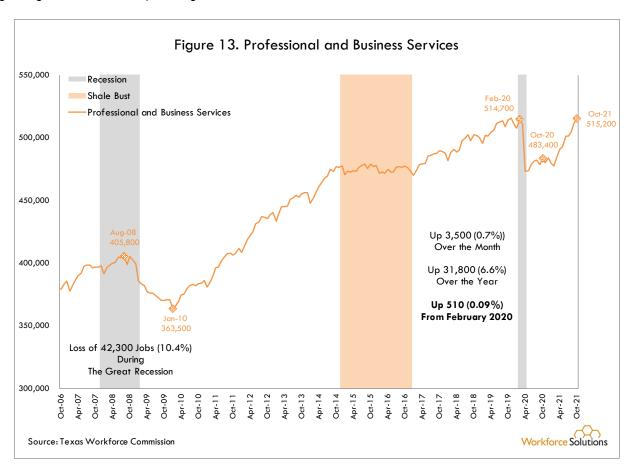
Financial Activities was one of two major industry sectors to report an over the year loss with payrolls down 400 jobs or 0.2 percent. All the loss was in Real Estate and Rental and Leasing, down 3,800 jobs or 6.2 percent. Gains in Finance and Insurance helped offset the loss with payrolls up 3,400 jobs or 3.3 percent. Payrolls in Financial Activities remain below what they were just before the pandemic in February 2020, down 4,400 jobs or 2.6 percent, see figure 12.

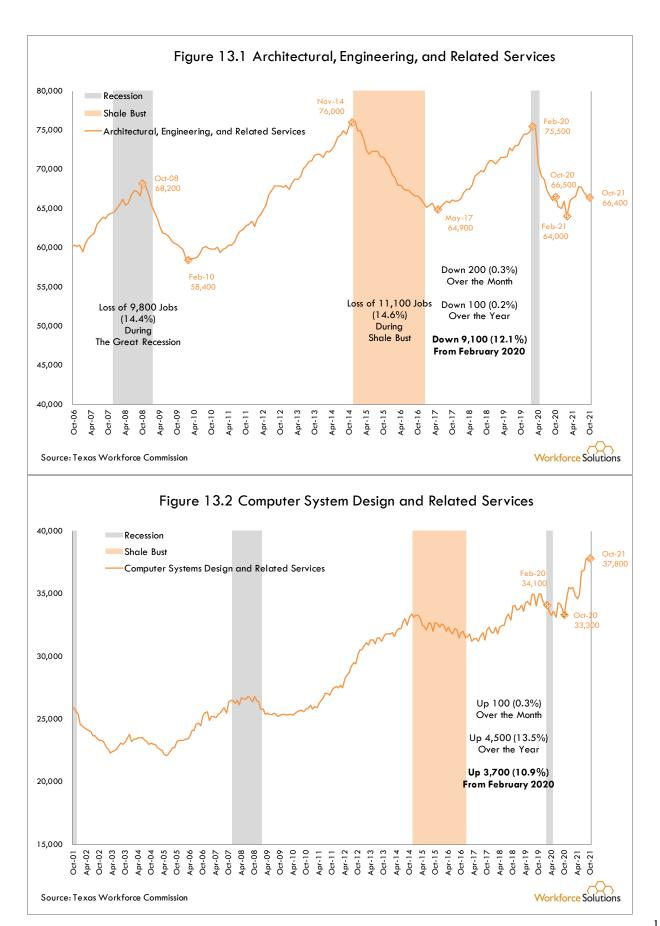


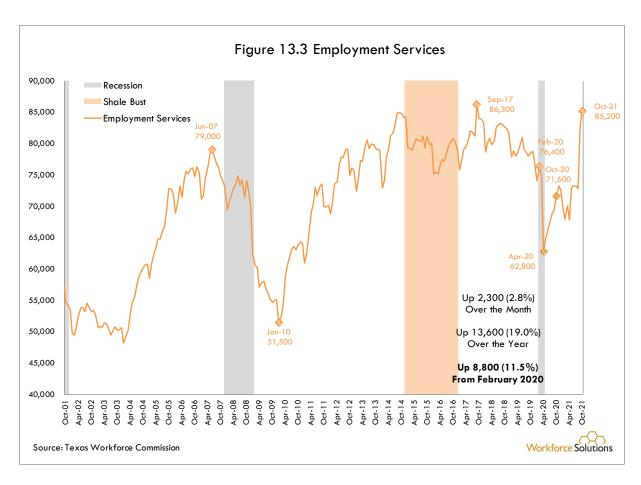


**Professional and Business Services** was up 3,500 jobs in October. While the 0.7 percent increase was stronger than most years, it was much like those of recent years. Most of the increase was across various areas of Professional, Scientific, and Technical Services, up 2,900 jobs or 1.2 percent. The only substantial loss was in Services to Buildings and Dwellings reporting a seasonal decline of 1,200 jobs or 2.2 percent.

Professional and Business Services was the largest gaining industry super sector with payrolls up 31,800 jobs over the month with the pace of growth rising at 6.6 percent. Administrative and Support and Waste Management and Remediation Services was the largest contributor to the increase, up 17,500 jobs or 8.5 percent. Most of the increase in Administrative and Support and Waste Management and Remediation Services was in two sub-sectors: Employment Services, up 15,100 jobs or 7.8 percent, and Services to Buildings and Dwellings, up 2,500 jobs or 4.9 percent. Professional, Scientific, and Technical Services was the second largest contributor to the increase, up 14,800 jobs or 6.3 percent. Computer Systems Design and Relate Services was reporting the strongest growth, up 4,500 jobs or 13.5 percent, see figure 13.2. Architectural, Engineering, and Related Services remains the largest holdback to recovery in super sector since the pandemic began with payrolls down 9,100 jobs or 12.1 percent from what they were just prior to the pandemic in February 2020, see figure 13.1, Lastly, Management of Companies reported a loss of 500 jobs, down 1.1 percent. Payrolls in Professional and Business Services have fully recovered since the beginning of the recession, see figure 13.

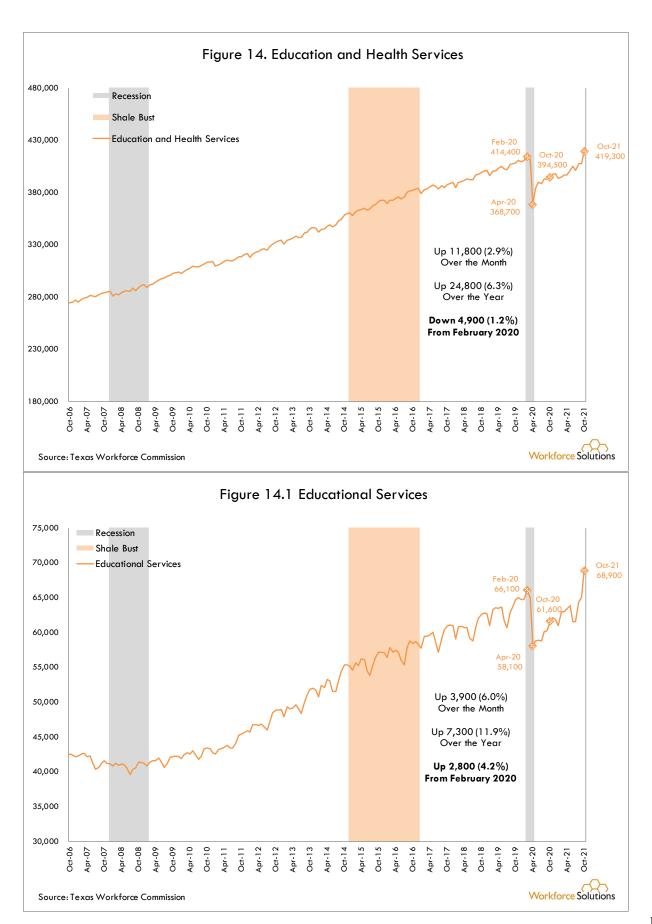


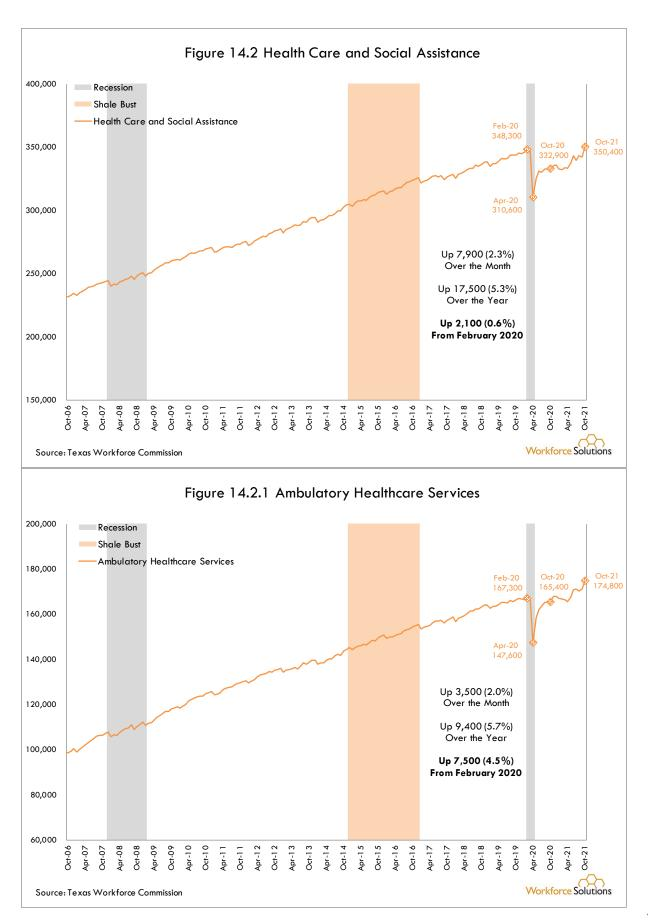


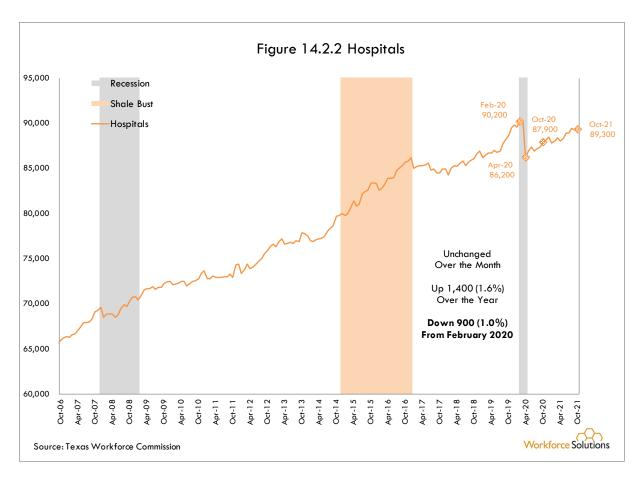


**Education and Health Services** was the largest gaining industry sector in October with an unprecedented increase of 11,800 jobs or 2.9 percent. The increase was much larger than the previous October record increase of 4,500 jobs back in 2014. Educational Services reported the strongest increase of 6.0 percent adding 3,900 jobs. Health Care and Social Assistance added the most jobs, up 7,900 jobs or 2.3 percent. The validity of the current estimate remains to be see considering Education and Health Services estimates received a large revision in September with an originally estimated increase of 1,100 jobs being revised to show a loss of 400 jobs.

Over-the-year growth in Education and Health Services rose sharply due to October's increase, up 24,800 jobs with the pace of growth rising to 6.3 percent over the year, up from 3.7 percent in September, see figure 14. Educational Services reported the strongest growth with payrolls up 7,300 jobs or 11.9 percent, see figure 14.1. Most of the increase was in Health Care and Social Assistance, up 17,500 jobs or 5.3 percent, see figure 14.2. Job gains within Health Care and Social Assistance were primarily within health care related areas with Ambulatory Health Care Services up 9,400 jobs or 5.7 percent, and Hospitals up 1,400 jobs or 1.6 percent. Payrolls in Education and Health Services remain 4,900 jobs or 1.2 percent below what they were just prior to the pandemic in February 2020.

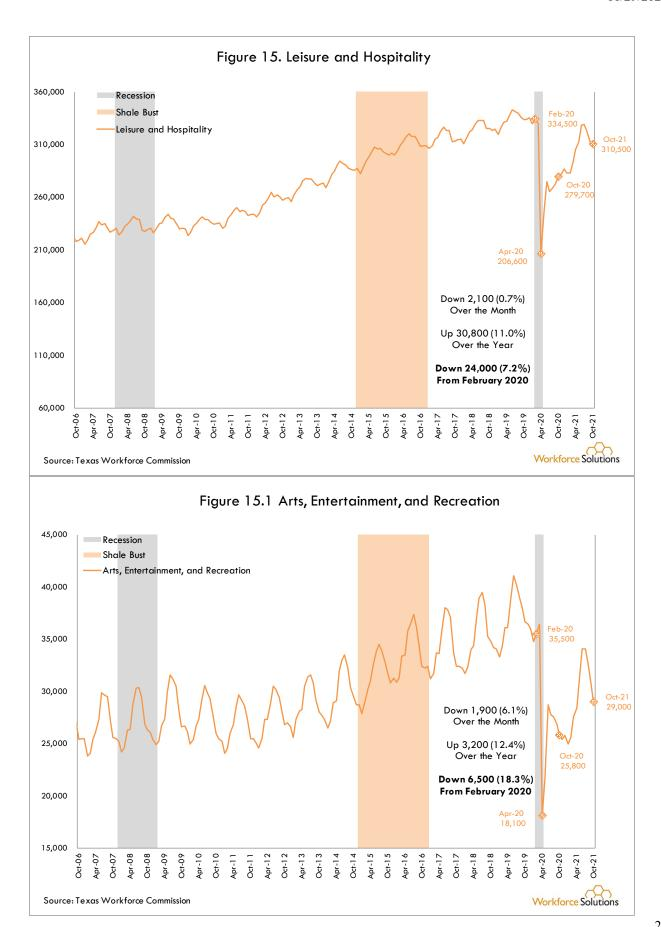


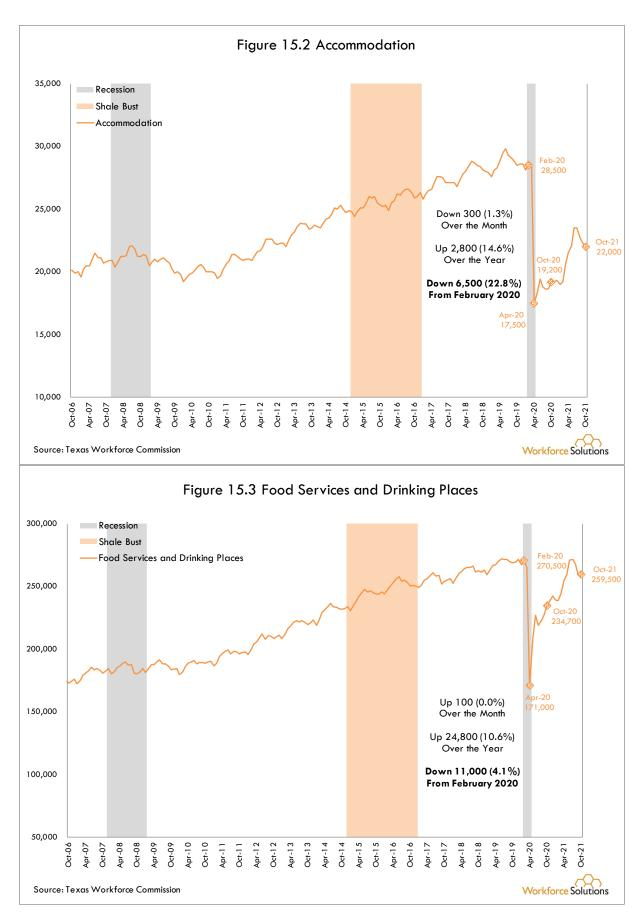




**Leisure and Hospitality** was the largest declining industry sector in October, down 2,100 jobs or 0.7 percent. The seasonal decline was not quite as strong as the historical average of 1.1 percent. Most of the decline was in Arts, Entertainment, and Recreation, down 1,900 jobs or 6.1 percent.

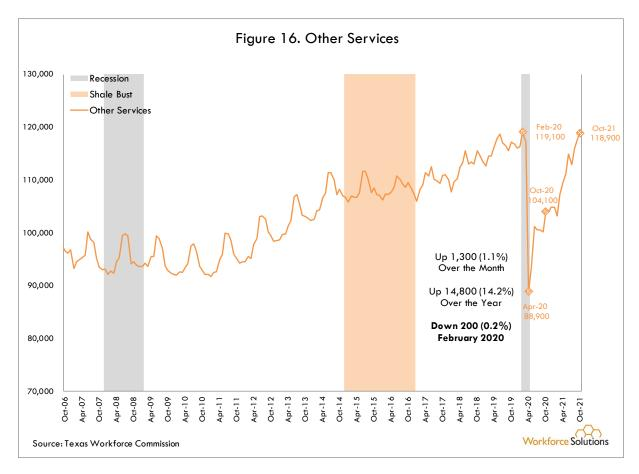
Leisure and Hospitality was the second largest gaining industry super sector over the year, up 30,800 jobs or 11.0 percent, see figure 15. Most of the increase was in Food Services and Drinking Places, up 24,800 jobs or 10.7 percent, see figure 15.3. The two other sub-sectors reported increases that were similar in strength with Arts, Entertainment, and Recreation up 3,200 jobs or 12.4 percent and Accommodation up 2,800 jobs or 14.6 percent. Payrolls in Leisure and Hospitality remain 24,000 jobs or 7.2 percent below what they were prior to the pandemic in February 2020.





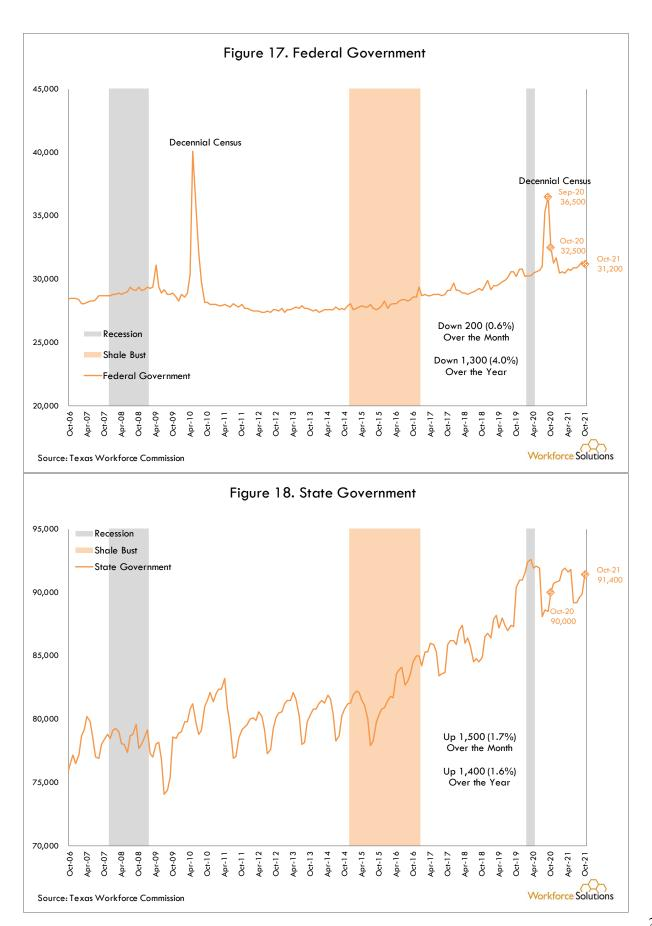
Other Services added 1,300 jobs in October, up 1.1 percent.

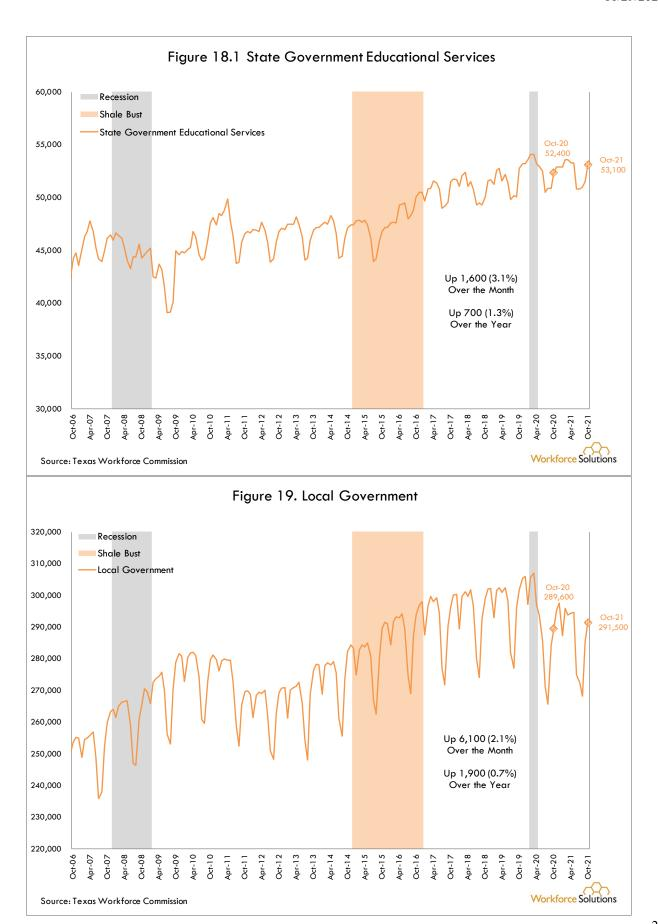
Other Services was the fastest gaining industry super sector in October, up 14,800 jobs or 14.2 percent over the year, see figure 16. Other Services is comprised of personal care services, dry cleaning and laundry services, various repair service companies (industrial equipment, mining machinery and equipment), as well as religious and social advocacy organizations and others. Payrolls in Other Services are only 200 jobs or 0.2 percent below what they were just prior to the pandemic in February 2020.

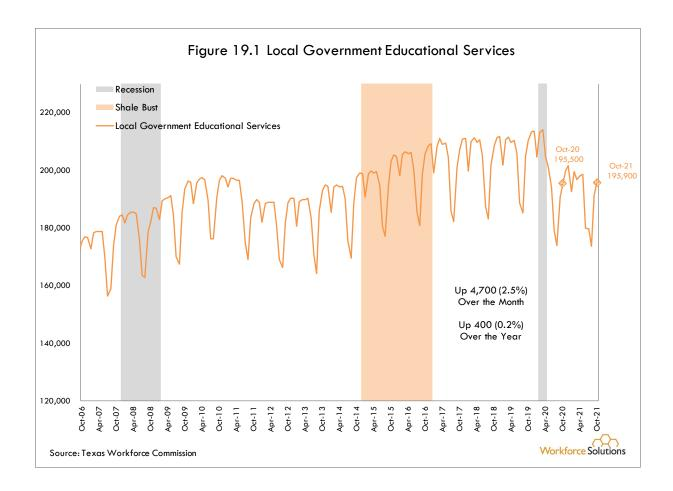


**Government** was the third largest gaining industry sector in October as educational institutions continue to add staff for the 2021 to 2022 academic year, up 7,400 jobs or 1.8 percent. Most of the increase was found in Local Government Educational Services, up 4,700 jobs or 2.5 percent, and State Government Educational Services, up 1,600 jobs or 3.1 percent.

Government was up 2,000 jobs or 0.5 percent over the year in October. The increase was found in State Government, up 1,400 jobs or 1.6 percent, and Local Government, up 1,900 jobs or 0.7 percent. Payrolls in Federal Government were down 1,300 jobs or 4.0 percent when compared to elevated employment levels found back in 2020 for the decennial census.







NONAGRICULTURAL EMPLOYMENT				Month Change		Year Change	
Houston-The Woodlands-Sugar Land MSA	OCT 2021	SEP 2021	OCT 2020	Net	Percent	Net	Percent
Total Nonfarm	3,099,800	3,066,700	2,964,200	33,100	1.1%	135,600	4.6%
Total Private	2,685,700	2,660,000	2,552,100	25,700	1.0%	133,600	5.2%
Goods Producing	490,000	485,700	481,200	4,300	0.9%	8,800	1.8%
Mining, Logging and Construction	278,500	274,700	271,600	3,800	1.4%	6,900	2.5%
Mining and Logging	71,700	71,000	64,500	700	1.0%	7,200	11.2%
Oil and Gas Extraction	35,400	35,100	34,200	300	0.9%	1,200	3.5%
Support Activities for Mining	34,200	33,800	29,100	400	1.2%	5,100	17.5%
Construction	206,800	203,700	207,100	3,100	1.5%	-300	-0.1%
Construction of Buildings	45,400	44,200	46,300	1,200	2.7%	-900	-1.9%
Heavy and Civil Engineering Construction	52,200	50,300	50,200	1,900	3.8%	2,000	4.0%
Specialty Trade Contractors	109,200	109,200	110,600	0	0.0%	-1,400	-1.3%
Manufacturing	211,500	211,000	209,600	500	0.2%	1,900	0.9%
Durable Goods	130,900	130,000	128,400	900	0.7%	2,500	1.9%
Fabricated Metal Product Manufacturing	43,800	43,600	43,100	200	0.5%	700	1.6%
Machinery Manufacturing	37,000	37,600	39,300	-600	-1.6%	-2,300	-5.9%
Agriculture, Construction, and Mining Machinery							
Manufacturing	19,600	19,700	20,800	-100	-0.5%	-1,200	-5.8%
Computer and Electronic Product Manufacturing	12,900	12,900	13,000	0	0.0%	-100	-0.8%
Non-Durable Goods	80,600	81,000	81,200	-400	-0.5%	-600	-0.7%
Petroleum and Coal Products Manufacturing	9,100	8,900	8,600	200	2.2%	500	5.8%
Chemical Manufacturing	38,300	38,500	39,100	-200	-0.5%	-800	-2.0%
Service-Providing	2,609,800	2,581,000	2,483,000	28,800	1.1%	126,800	5.1%
Private Service Providing	2,195,700	2,174,300	2,070,900	21,400	1.0%	124,800	6.0%
Trade, Transportation, and Utilities	638,100	630,500	615,800	7,600	1.2%	22,300	3.6%
Wholesale Trade	163,400	162,200	1 <i>57,</i> 800	1,200	0.7%	5,600	3.5%
Merchant Wholesalers, Durable Goods	101,200	100,000	97,000	1,200	1.2%	4,200	4.3%
Professional and Commercial Equipment and Supplies							
Merchant Wholesalers	16,900	16,900	16,700	0	0.0%	200	1.2%
Merchant Wholesalers, Nondurable Goods	50,500	49,900	50,500	600	1.2%	0	0.0%
Retail Trade	301,500	295,700	296,400	5,800	2.0%	5,100	1.7%
Motor Vehicle and Parts Dealers	42,000	41,500	40,700	500	1.2%	1,300	3.2%
Building Material and Garden Equipment and Supplies							
Dealers	23,200	23,700	23,500	-500	-2.1%	-300	-1.3%
Food and Beverage Stores	72,000	70,200	70,000	1,800	2.6%	2,000	2.9%
Health and Personal Care Stores	19,400	18,600	18,400	800	4.3%	1,000	5.4%
Clothing and Clothing Accessories Stores	25,100	24,500	22,600	600	2.4%	2,500	11.1%
General Merchandise Stores	59,500	57,700	57,500	1,800	3.1%	2,000	3.5%
Department Stores	1 <i>7</i> ,100	16,600	16,100	500	3.0%	1,000	6.2%
General Merchandise Stores, including Warehouse Clubs							
and Supercenters	42,400	41,100	41,400	1,300	3.2%	1,000	2.4%
Transportation, Warehousing, and Utilities	173,200	172,600	161,600	600	0.3%	11,600	7.2%
Utilities	1 <i>7,</i> 100	17,000	1 <i>7,</i> 100	100	0.6%	0	0.0%
Air Transportation	18,300	18,300	18,300	0	0.0%	0	0.0%
Truck Transportation	27,300	27,300	26,500	0	0.0%	800	3.0%
Pipeline Transportation	11,600	11,500	12,000	100	0.9%	-400	-3.3%
Information	28,900	28,900	28,200	0	0.0%	700	2.5%
Telecommunications	12,400	12,400	12,500	0	0.0%	-100	-0.8%
Financial Activities	164,800	165,500	165,200	-700	-0.4%	-400	-0.2%
Finance and Insurance	107,700	107,000	104,300	700	0.7%	3,400	3.3%
Credit Intermediation and Related Activities including							
Monetary Authorities - Central Bank	43,400	43,100	43,700	300	0.7%	-300	-0.7%
Depository Credit Intermediation including Monetary							
Authorities - Central Bank	28,200	28,300	29,100	-100	-0.4%	-900	-3.1%
	•	•	•				
Financial Investments and Related Activities includina Financial							
Financial Investments and Related Activities including Financial Vehicles	21.000	20.900	20.600	100	0.5%	400	1.9%
Financial Investments and Related Activities including Financial VehiclesInsurance Carriers and Related Activities	21,000 43,300	20,900 43,000	20,600 40,000	100 300	0.5% 0.7%	400 3,300	1.9% 8.3%

NONAGRICULTURAL EMPLOYMENT				Month Change		Year Change	
Houston-The Woodlands-Sugar Land MSA	OCT 2021	SEP 2021	OCT 2020	Net	Percent	Net	Percent
Professional and Business Services	515,200	511,700	483,400	3,500	0.7%	31,800	6.6%
Professional, Scientific, and Technical Services	248,000	245,100	233,200	2,900	1.2%	14,800	6.3%
Legal Services	28,700	28,400	28,300	300	1.1%	400	1.4%
Accounting, Tax Preparation, Bookkeeping, and Payroll							
Services	24,200	23,700	23,900	500	2.1%	300	1.3%
Architectural, Engineering, and Related Services	66,400	66,600	66,500	-200	-0.3%	-100	-0.2%
Computer Systems Design and Related Services	37,800	37,700	33,300	100	0.3%	4,500	13.5%
Management of Companies and Enterprises	44,700	44,600	45,200	100	0.2%	-500	-1.1%
Administrative and Support and Waste Management and							
Remediation Services	222,500	222,000	205,000	500	0.2%	1 <i>7,</i> 500	8.5%
Administrative and Support Services	208,600	208,500	193,500	100	0.0%	15,100	7.8%
Employment Services	85,200	82,900	71,600	2,300	2.8%	13,600	19.0%
Services to Buildings and Dwellings	53,600	54,800	51,100	-1,200	-2.2%	2,500	4.9%
Education and Health Services	419,300	407,500	394,500	11,800	2.9%	24,800	6.3%
Educational Services	68,900	65,000	61,600	3,900	6.0%	7,300	11.9%
Health Care and Social Assistance	350,400	342,500	332,900	7,900	2.3%	1 <b>7,</b> 500	5.3%
Ambulatory Health Care Services	174,800	171,300	165,400	3,500	2.0%	9,400	5.7%
Hospitals	89,300	89,300	87,900	0	0.0%	1,400	1.6%
Leisure and Hospitality	310,500	312,600	279,700	-2,100	-0.7%	30,800	11.0%
Arts, Entertainment, and Recreation	29,000	30,900	25,800	-1,900	-6.1%	3,200	12.4%
Accommodation and Food Services	281,500	281,700	253,900	-200	-0.1%	27,600	10.9%
Accommodation	22,000	22,300	19,200	-300	-1.3%	2,800	14.6%
Food Services and Drinking Places	259,500	259,400	234,700	100	0.0%	24,800	10.6%
Other Services	118,900	117,600	104,100	1,300	1.1%	14,800	14.2%
Government	414,100	406,700	412,100	<b>7,</b> 400	1.8%	2,000	0.5%
Federal Government	31,200	31,400	32,500	-200	-0.6%	-1,300	-4.0%
State Government	91,400	89,900	90,000	1,500	1.7%	1,400	1.6%
State Government Educational Services	53,100	51,500	52,400	1,600	3.1%	700	1.3%
Local Government	291,500	285,400	289,600	6,100	2.1%	1,900	0.7%
Local Government Educational Services	195,900	191,200	195,500	4,700	2.5%	400	0.2%
UNEMPLOYMENT RATE	OCT 2021	SEP 2021	OCT 2020				
H-W-S MSA	5.4	5.6	8.0				
Texas (Actual)	4.8	4.9	6.9				
United States (Actual)	4.3	4.6	6.6				

**Houston-The Woodlands-Sugar Land MSA**: Includes Austin, Brazoria, Chambers, Ft. Bend, Galveston, Harris, Liberty, Montgomery, and Waller Counties. All Data is Subject to Revision.

Sources: U.S. Department of Labor, BLS, Texas Workforce Commission, Institute for Supply Management, Baker Hughes, and The Federal Reserve Bank of Dallas.